

# TABLE OF CONTENTS FOR AUDIT, COMPLIANCE, AND RISK MANAGEMENT COMMITTEE

Committee Meeting: 5/3/2023

**Board Meeting:** 5/4/2023 Austin, Texas

Nolan Perez, Chairman Christina Melton Crain Jodie Lee Jiles Janiece Longoria Kelcy L. Warren Rad Weaver

	Committee Meeting	Board Meeting	Page
Convene	2:15 p.m. Chairman Perez		
1. U. T. System Board of Regents: Discussion and appropriate action regarding Consent Agenda items, if any, assigned for Committee consideration	Discussion	Action	27
U. T. System: Report on the results of the Fiscal Year 2022     U. T. Systemwide Endowment Compliance Program	Report/Discussion Dr. Safady	Not on Agenda	28
Adjourn	2:45 p.m.		

1. <u>U. T. System Board of Regents: Discussion and appropriate action regarding Consent Agenda items, if any, assigned for Committee consideration</u>

No Consent Agenda items are assigned for review by this Committee.

#### 2. <u>U. T. System: Report on the results of the Fiscal Year 2022 U. T. Systemwide</u> Endowment Compliance Program

#### **REPORT**

Vice Chancellor Safady will report on the U. T. Systemwide Endowment Compliance Program for the fiscal year ended August 31, 2022, using a PowerPoint presentation set forth on the following pages.

# Systemwide Endowment Compliance Report, FY 2022

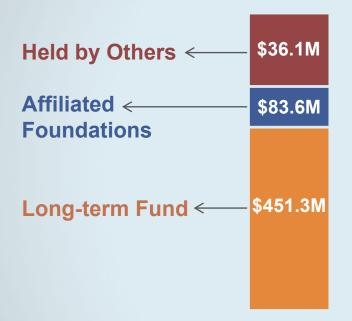
May 3-4, 2023 Meeting of the U. T. System Board of Regents - Audit, Compliance, and Risk Management Committee

Dr. Randa Safady, Vice Chancellor for External Relations, Communications and Advancement Services


UT System Board of Regents Meeting Audit, Compliance, and Risk Management Committee May 2023



### Impact of Endowment Distributions in FY 2022



Endowment distributions from these three sources provided \$571.0M in support for faculty, students, research and programs.

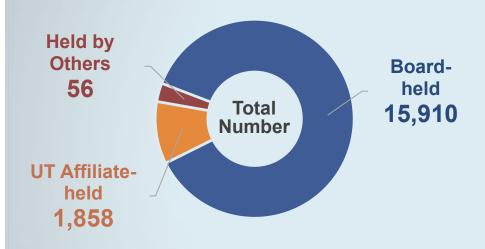


### Purpose of Endowment Compliance Program

- UT System Board of Regents' Rule 60102:
  - "...Administration and management of the endowments are the joint responsibility of the UT System and each institution."
- To honor donor intent by the appropriate use of gift funds, confirmed by timely reporting
- To utilize endowment resources most effectively
- To standardize management of endowments
- To ensure awareness of compliance issues across UT institutions
- To encourage philanthropy through donor trust



### FY 2022 Total UT Systemwide Endowments



17,824 total endowments held by Board and external entities

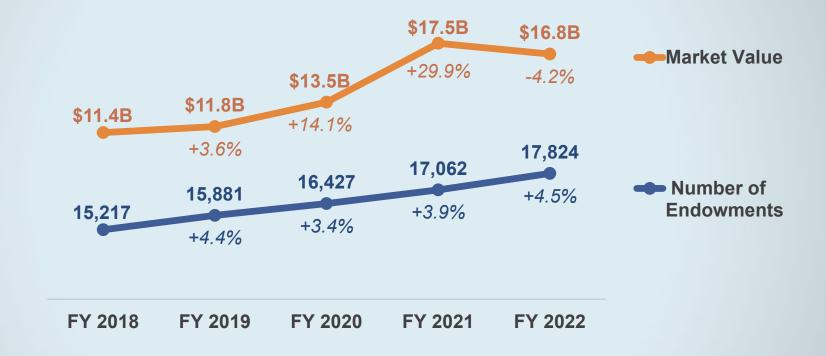


\$16.8 billion in total market value



May 3-4, 2023 Meeting of the U. T. System Board of Regents - Audit, Compliance, and Risk Management Committee

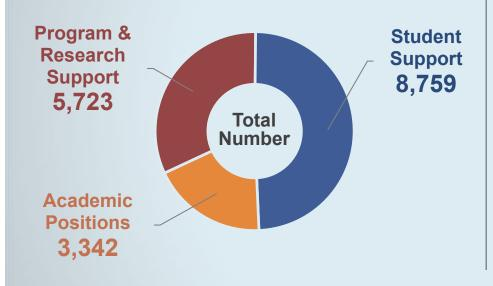
### **Total Endowments: Five-Year Trends**

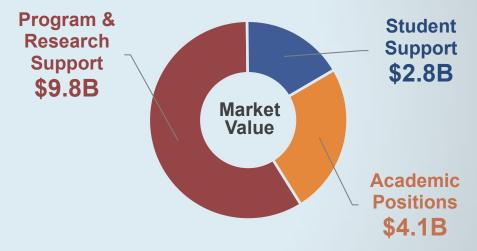




### Total Endowments by Type

Endowments typically fall into three categories: Student Support, Academic Positions, and Program/Research Support.





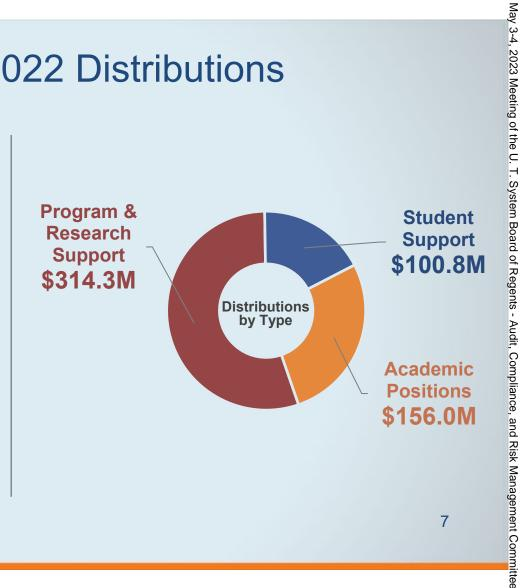


May 3-4, 2023 Meeting of the U. T. System Board of Regents - Audit, Compliance, and Risk Management Committee

### Total Endowments: FY 2022 Distributions

A total of \$571.0 million\* was distributed from endowments:

- \$451.3 million from Boardheld endowments
- \$119.7 million from UT affiliate-held and held by others



<sup>\*</sup> Distributions do not include amounts that were reinvested



### Annual Report: Primary Risks and Activities Addressed

Annual review of between 20% to 100% of all endowments annually, with emphasis on primary risk factors and other essential activities.

#### **Primary Risks Monitored:**

- Excessive accumulation of distributions
- Incorrect spending of distributions
- Non-spending of distributions
- Fully funded academic positions unfilled for 24+ months
- Unawarded scholarships and graduate fellowships

#### Other Activities Addressed:

- Donor reporting
- Meetings of an internal endowment compliance committee
- Training of institution staff

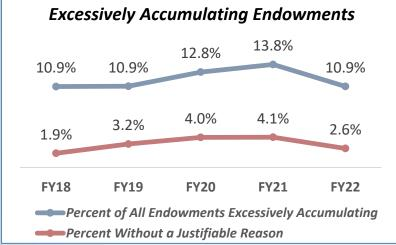
Each institution submits its assessment to the UT System Administration annually, including responses to significant findings or negative trends.



## INION

Agenda Book - 37

### Risks Monitored: Summary of Findings FY 2022



# reviewed:	7,787
# excessively accumulating without a justifiable reason:	199 (2.6%)*
Total accumulated balance:	\$19.7M

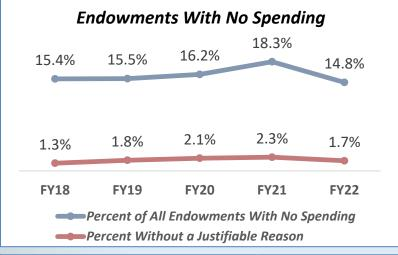
<sup>\*</sup>endowments identified and being addressed by institutions



#### **Endowments with Incorrect Spending** 0.8% 0.8% 0.8% 0.6% 0.5% \$297.1K \$236.7K \$135.9K \$103.4K \$77.1K **FY18 FY19 FY20 FY21** FY22 Amount Spent Incorrectly Percent of All Endowments with Incorrect Spending

# reviewed:	8,226
# endowments with incorrect spending:	45 (0.5%)*
Total amount initially spent incorrectly:	\$103.4K

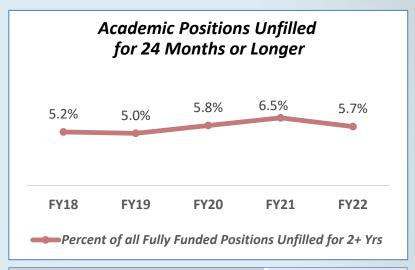
### Risks Monitored: Summary of Findings FY 2022 (cont.)



# reviewed:	7,787
# unspent without a justifiable reason:	132 (1.7%)*
Total annual distributions:	\$1.2M

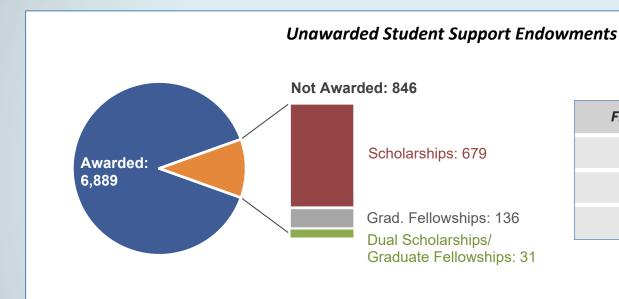
<sup>\*</sup>endowments identified and being addressed by institutions





Total # fully funded academic positions:	3,175
# unfilled for 2+ years:	180 (5.7%)*

### Risks Monitored: Summary of Findings FY 2022 (cont.)



Fiscal Year	% Unawarded
FY 2020	12.3%
FY 2021	12.3%
FY 2022	10.9%



Agenda Book -

### Other Activities Addressed in FY 2022

#### **Donor Reporting:**

 99.9% of known endowment donors or honorees received an annual report detailing the use of the endowment's distributions and a comprehensive financial statement (13,398 endowments)

#### **Institutional Endowment Compliance Committee:**

- Each institution maintains an internal committee charged with overseeing endowment compliance from an institutional perspective
- The committees include representation from the offices of development, compliance and/or audit, business, financial aid, and various academic and health departments

#### **Staff Training**

 Institution staff members with endowment administration responsibilities at any level are expected to receive training on endowment administration and compliance at least every two years

