# LEGISLATIVE APPROPRIATIONS REQUEST FISCAL YEARS 2024 AND 2025



Submitted to the Governor's Office and the Legislative Budget Board

# THE UNIVERSITY OF TEXAS AT TYLER October 2022

# The University of Texas at Tyler Table of Contents

Administrator's Statement	
Organizational Chart	7
Biennial Budget Overview	10
Summaries of Requests:	
2.A. Summary of Base Strategy	13
2.B. Summary of Base Request by Method of Financing	14
2.C. Summary of Base Request by Object of Expense	18
2.D. Summary of Base Request Objective Outcomes	19
2.E. Summary of Exceptional Items Request	22
2.F. Summary of Total Request by Strategy	23
2.G. Summary of Total Request Objective Outcomes	26
3.A. Strategy Requests:	
Operations Support	30
Staff Group Insurance Premiums	34
Workers' Compensation Insurance	36
Texas Public Education Grants	38
Educational and General Space Support	40
Capital Construction Assistance Projects Revenue Bonds (Formerly TRB)	42
Palestine Campus	44
Longview Campus	46
Institutional Enhancement	48
Palestine Campus Public Safety Improvements	50
Exceptional Items Request	52
Comprehensive Research Fund	54
3 R. Rider Revisions and Additions Request	57

# Table of Contents (Continued)

Supporting Schedules:	
4.A. Exceptional Item Request Schedule	58
4.B. Exceptional Items Strategy Allocation Schedule	62
4.C. Exceptional Items Strategy Request	64
6.A. Historically Underutilized Business	65
4.A. Exceptional Item Request Schedule	67
Higher Education Schedules:	
Schedule 1A – Other Educational and General Income	68
Schedule 2 – Selected Educational, General and Other Funds	71
Schedule 3B – Staff Group Insurance Data Elements (UT/A&M)	72
Schedule 3B – Staff Group Insurance Data Elements (UT/A&M) Schedule 4 – Computation of OASI	75
Schedule 5 – Calculation of Retirement Proportionality and ORP Differential	76
Schedule 6 – Constitutional Capital Funding	77
Schedule 7 – Personnel	78
Schedule 8B – Capital Construction Assistance Projects Revenue Bond Issuance History	79
Schedule 8C – CCAP Request by Project	80

Schedule 9 – Non-Formula Support.....

81

## **Schedules Not Included**

Agency Code:	Agency Name:	Prepared By:	Date:	Request Level:
750	The University of Texas at Tyler	UT Tyler	October 2022	Baseline
	identified below, The University of Texas a	nt Tyler either has no information to report or t University of Texas at Tyler Legislative Approp		
Number	Name			
3.C.	Rider Appropriations and Unexpended	Balances Request		
6.B.	Current Biennium One-time Expenditur	re Schedule		
6.F.	Advisory Committee Supporting Scheo	lule		
6.J.	Summary of Behavioral Health Funding	9		
6.K.	Budgetary Impacts Related to Recently	Enacted State Legislation Schedule		
8	Summary of Requests for Capital Proje	ect Financing		
8.A.	Proposed CCAP Revenue Bond Projec	ts		
1B	Health-related Institutions Patient Inco	me		
3A	Staff Group Insurance Data Elements (	ERS Schools & UTMB Only)		
3D	Staff Group Insurance Data Elements -	Supplemental (for others with active TDCJ	Correctional Manage	ed Care contract)

88th Regular Session, Agency Submission, Version 1 Automated Budget and Evaluation System of Texas (ABEST)

## 750 The University of Texas at Tyler

## THE UNIVERSITY OF TEXAS AT TYLER

Legislative Appropriations Request for FY 2024-2025

## Overview

The University of Texas at Tyler is on a strong growth trajectory – growth in student success, growth in impact, and growth in reputation. This growth is illustrated by several trends.

First, in Academic Year 2021-2022, UT Tyler awarded 2,925 degrees – among the most ever in our history. Those degrees were awarded to nurses who are going on to work in rural East Texas and other underserved areas across the state and nation; to engineers designing the innovations of our future; and to pharmacists filling a dire workforce need in East Texas.

UT Tyler's growth is further exemplified in the vast geographies from where our students come. While we maintain our focus on educational opportunities for East Texans, our students now come from 150 Texas cities, 49 states, 64 countries, and 6 of the 7 continents. In 2021, UT Tyler enrolled our largest freshman class in institutional history for the second year in a row with 1209 freshmen, a 13% increase over the year prior. Even still, the institution is on track to again break the freshmen enrollment record in Fall of 2022. These students are choosing UT Tyler because of our state- and nationwide impact. For example, our student and faculty research has been featured in publications ranging from The Texas Tribune to Politico, Fox News to MSNBC, and our Small Business Development Center recently earned a federal grant to help communities and businesses respond to and recover from the economic impact of the coronavirus pandemic.

Finally, UT Tyler's reputational growth is illustrated by achieving Carnegie R2 classification, denoting very high research capacity. This national distinction is an external validation that UT Tyler is growing, improving, and making a difference on behalf of the State of Texas.

#### Student Success

UT Tyler student success statistics are on a positive trend. Retention rates have improved each year for the past five years. This is not by accident. UT Tyler implemented many initiatives focused on student success, including our Patriot Strong program. The Patriot Strong program is a coordinated care network that provides campus-wide undergraduate student support through early alerts and case referrals. Put simply, any faculty or staff member can notify the Patriot Strong team of a student who may need additional support, and the appropriate unit will reach out to the student. The Patriot Strong program has helped support 2,977 unique students over the four semesters it has been in place.

Student success at UT Tyler means more than increased retention and graduation numbers. We want to ensure our students have successful careers upon graduation. To better prepare students for successful careers, we have placed career success coaches whose sole purpose is to help students prepare for their career after college in each of our colleges. We also regularly host opportunities for students to meet and interact with professionals in their fields to gain specific insight into their particular area of interest as well as the soft skills that are important regardless of profession.

This focus on students' careers after graduation is showing results. When asked, 82% of UT Tyler undergraduate students and 89% of UT Tyler graduate students say

88th Regular Session, Agency Submission, Version 1 Automated Budget and Evaluation System of Texas (ABEST)

## 750 The University of Texas at Tyler

their program is focused on marketable skills. We as an institution recognize the importance of preparing our graduates for the workforce, and we will maintain our focus on this effort.

## Student Engagement

We recognize that engaged students will be successful students. Therefore, UT Tyler is committed to engaging students in all areas of university life. To further promote student engagement, UT Tyler recently implemented Patriots Engage. Patriots Engage serves as a platform that keeps UT Tyler students engaged and aware of opportunities that exist outside the classroom. It is a one-stop centralized approach where students can quickly get involved, be informed of available resources, promote retention, and track all co-curricular experience that will enhance career readiness.

#### Research and Scholarship

UT Tyler encourages our faculty to engage in scholarship that directly impacts our region, state, and nation. Our faculty have worked on projects ranging from the education of low-income students to the prevention of Alzheimer's and dementia to controlling the fire ant population. UT Tyler has recently been recognized for our work improving economic outcomes through our Small Business Development Center, as well as the incredibly accurate polling produced by our Center for Opinion Research. In fact, the Center for Opinion Research is frequently featured in The Dallas Morning News on topics ranging from elections to public opinion on important matters of the day.

Additionally, our faculty are encouraged to engage undergraduate students in their research, and students who receive a Presidential Fellowship at UT Tyler are required to work with a faculty member. This is another way to promote student success, student engagement, and research and scholarship all in one initiative.

Significant Change: Administrative Realignment with UT Health Science Center Tyler (UTHSCT)

Building on the strong partnerships that already exist between UT Health Science Center at Tyler and UT Tyler, the two institutions entered into an administrative alignment in January of 2021 to benefit students and faculty with the best opportunities to learn, teach, conduct research, and deliver health care in a fully integrated academic and medical setting. The institution received approval for the change from SACSCOC in December of 2020. The administrative alignment does not require changes to the Tyler institutions' state appropriations structures and processes.

#### Non-Formula Support

UT Tyler currently receives three non-formula support items: Institutional Enhancement, Longview Campus, and Palestine Campus. These lines of support are vital for the University to continue working toward our vision. Further, UT Tyler is seeking two new non-formula support items to support the training of critical care nurses in East Texas, and to bring much needed formula funding to the Fisch College of Pharmacy.

#### Institutional Enhancement

Funds from Institutional Enhancement help support UT Tyler's student success efforts. This appropriation directly funds academic advisors and academic support

88th Regular Session, Agency Submission, Version 1 Automated Budget and Evaluation System of Texas (ABEST)

## 750 The University of Texas at Tyler

services such as supplemental instruction, tutoring services, and UT Tyler's Math Lab. Students rely on these advisors and services to help them successfully complete their coursework and graduate in a timely manner. This investment has been successful, as shown in historically high retention rates and graduation numbers.

## Longview Campus and Palestine Campus

Non-Formula Support items funding our Longview Campus and Palestine Campus enable UT Tyler to fulfill our vision to serve as the educational and economic driver of the entire East Texas region. These campuses serve more economically distressed areas when compared to the main campus. Palestine, in particular, provides access to a university-level education where there are no other university options and access to high-speed internet is often unattainable, making online programs difficult to pursue.

These campuses do not simply provide access to students in the greater East Texas region, but provide access to extremely high-quality, high-demand programs. Both campuses regularly have 100% passing rates on the NCLEX exams for their nursing graduates. Additionally, these campuses offer much-needed resources to the surrounding areas. For example, the Longview Campus partnered with the Small Business Administration to open a Small Business Development Center location, which has been instrumental in working with businesses and individuals facing challenges in the current difficult economy.

Offering off-site programs such as those at Longview and Palestine is important for our access mission and our commitment to East Texas. However, it is more expensive to educate students at these locations because they do not offer economies of scale efficiencies due to their rural locations. If these exceptional items were to be phased out, UT Tyler would request that the phase out occur when the total revenue from these locations matches their cost of operation.

## Critical Care Nurse Training Pathway

UT Tyler is seeking a new non-formula support item to develop new critical care nursing workforce training programs to meet regional and statewide needs. The item would specifically fund the development of three new programs: an adult gerontology nurse practitioner program, a certified registered nurse anesthetist program (CRNA), and a critical care training track for nurses at both the bachelor's and master's levels.

38 counties in East Texas are designated as Health Professional Shortage Areas, and DSHS data show that demand for nurse practitioners will outpace supply over the next decade. This item would enable UT Tyler to establish a master's level training program to train nurse practitioners to provide care in critical care settings such as inpatient hospitals, intensive care units, and emergency departments, with a specific emphasis on treating the aging population of East Texas.

Funding for this item will have a direct impact on nursing shortages in both the East Texas region and across the state. DSHS data project a deficit of 694 CRNAs by 2030. In rural communities, the need for CRNAs is even more acute, as CRNAs represent 80% of the anesthesia providers in those communities. With only one CRNA program currently in operation at a public institution in the state, a program at UT Tyler would fulfill a need at an affordable price.

Vacancies for nurses trained and able to provide care in critical care nursing careers have increased by 13% since 2012, and health systems struggle to recruit and retain sufficient workforce to meet their needs. One reason for the workforce shortage is that current models typically take several years to fully train a nurse to be ready for critical care settings. This program would shorten the time from training to bedside by adding training tracks for BSN and MSN students in critical care nursing. The training track would provide additional didactic and clinical rotations in fields such as emergency departments, operating rooms, trauma centers, intensive care units, and flight nursing.

88th Regular Session, Agency Submission, Version 1 Automated Budget and Evaluation System of Texas (ABEST)

## 750 The University of Texas at Tyler

### Fisch College of Pharmacy Formula Bridge Funding

Founded in 2013 in response to a need for pharmacists in the East Texas region, the Fisch College of Pharmacy enrolled its first students in 2019 and graduated its first class in 2019. The college employs a unique team-based approach to build well-rounded students who are ready to enter the pharmacy workforce. Direct patient care experiences are incorporated throughout the four year program, and student pharmacists complete nearly 2,000 hours of pharmacy practice experiences while working alongside pharmacists, nurses, and physicians to provide care for patients in the community and hospital settings.

Although the college was created in response to a distinct need, legislation creating the college passed in 2013 prohibited the program from receiving state formula funding. As a result, the Fisch College of Pharmacy is the only public pharmacy program in the state that does not receive state funding, including one program founded in subsequent years. This lack of state support has created difficulties in recruiting students since the college is forced to charge much higher tuition rates than peer institutions.

UT Tyler intends to pursue legislation during the 88th Legislature to correct this inequity and make the college eligible for state formula funding in future biennia. In the meantime, UT Tyler requests a temporary non-formula support item totaling \$3.2 million for the biennium in "bridge funding" until the program is fully eligible for state funding. This total is equivalent to an estimated amount of formula funding that the institution would have received given current enrollment if eligible.

## Policy on Criminal History Records

It is the policy of UT Tyler to obtain criminal history record information on applicants who are under final consideration, following normal screening and selection processes, for a position that is designated as security sensitive. Security sensitive positions are restricted to those positions described in Texas Education Code §51.215(c) and Texas Government Code §411.094(a)(2), as those sections may be amended from time to time. The chief administrative officer of the institution, or that officer's designee, will designate which positions or areas are security sensitive. Security sensitive positions designated by UT Tyler include the following: all executive, administrative, and professional positions, all faculty positions, all classified positions, all part-time positions, and all volunteer positions.

#### Conclusion

UT Tyler's strong growth trajectory will greatly benefit Texas as it brings more resources, both intellectual and financial, to the State. The University seeks the state's investment through a fully funded formula as well as specific, important non-formula items, including Institutional Enhancement, Longview Campus special item, Palestine Campus special item, and funding for a Critical Care Nurse Training Pathway, and the Fisch College of Pharmacy.

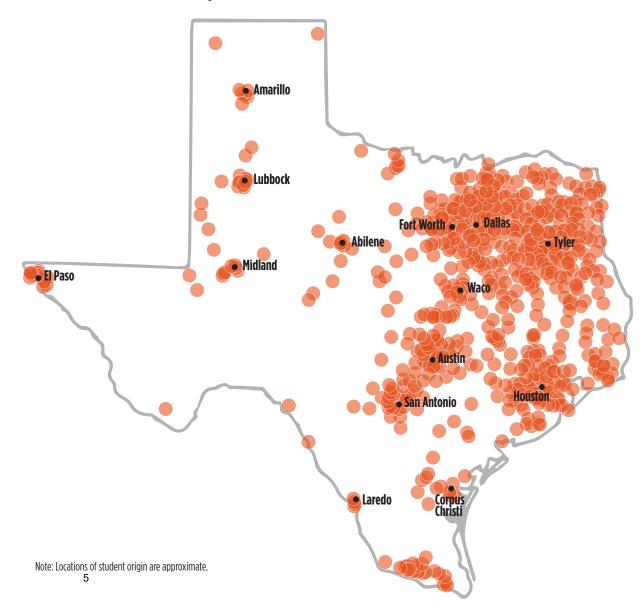
One item that has not yet been addressed is campus infrastructure needs. Although UT Tyler is not including a Tuition Revenue Bond request in recognition of the legislature's support in the 88th Legislature, our institution does face significant facility needs. UT Tyler has developed plans to renovate an outdated building complex in the heart of campus that would greatly improve the usability and efficiency of the building, while bringing state of the art classroom space online. UT Tyler also nearly \$40 million worth of infrastructure and deferred maintenance projects that will need to be addressed in coming years. Should the Legislature consider capital support for institutions of higher education, UT Tyler is prepared to provide information on much needed capital projects.

We are proud of the work UT Tyler is doing in East Texas and the success of our students.

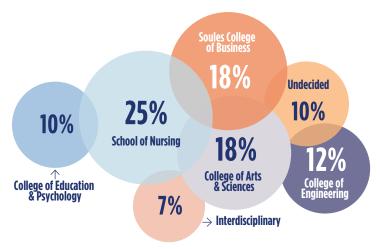
With this Legislative Appropriations Request, we seek an investment from the State that will create great dividends for the future of Texas.



## **Fall 2021 Texas Enrollment by Current Home Address**



## Percent of Undergraduate per Declared College, 2021



**Average Financial Aid Award Per Full-Time Student** 

\$11,179

Percent of Baccalaureate Graduates Who Are First Generation College Graduates, 2020–21

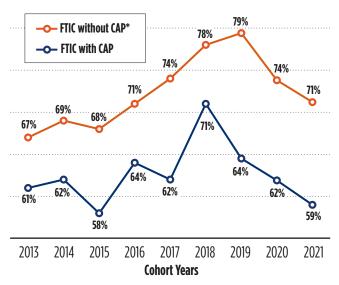
55.6%





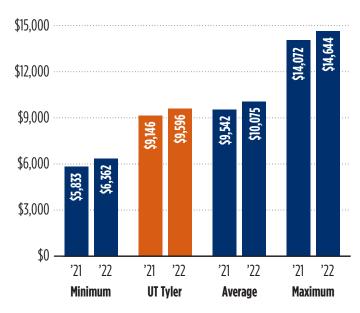
## **Student Success & Access**

## **Year One Retention of First Time in College (FTIC)**



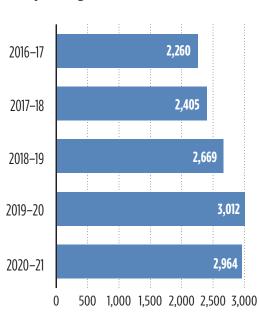
Note: Numbers have been rounded. \*The UT System Coordinated Admission Program (CAP) allows some freshman applicants to UT Austin to begin their studies at UT Tyler and transfer to UT Austin following their freshman year. Since CAP students never intend to pursue a UT Tyler degree, we track non-CAP as well as CAP data.

## Texas Public University College Costs, 2021–22

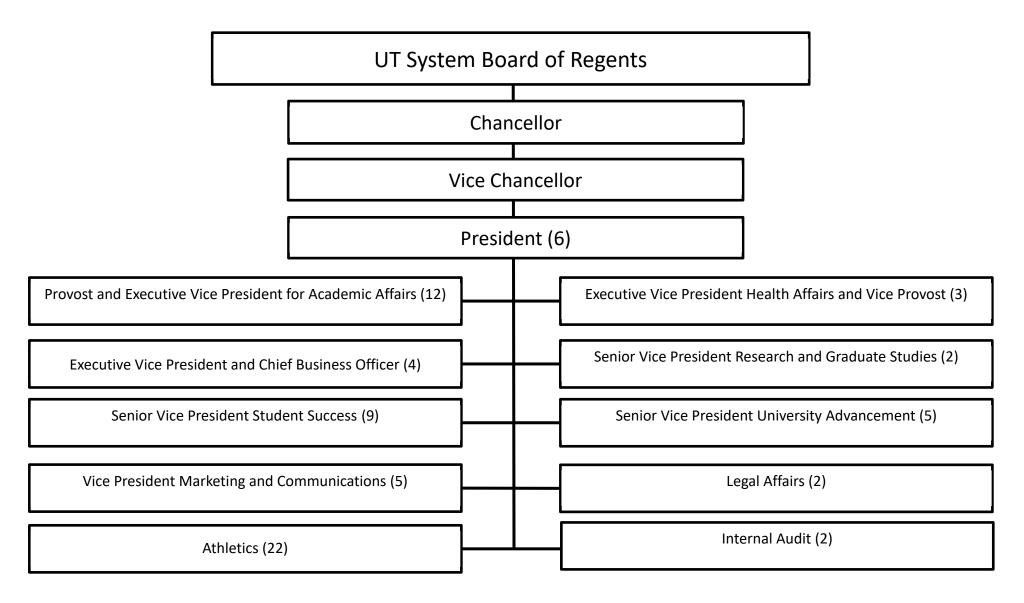


Note: Information is based on average costs for resident, dependent students living off campus who enroll in 15 credit hours in both fall and spring.

## **UT Tyler Degrees Awarded**



Note: Total undergraduate and graduate degrees.



## University of Texas at Tyler – Descriptions of Functional Units

**President** – The President is the chief executive officer of the University and exercises broad delegated authority for campus administration.

**Provost and Executive Vice President for Academic Affairs** – The Chief Academic Officer and the Office of the Provost promote and pursue excellence in the University's academic units, oversee all Academic Affairs units at UT Tyler and sponsor faculty hiring, faculty promotion and tenure, all academic programs, and enrollment management services. This office maintains an active role in the application and dissemination of academic policy, the development of new degree programs, and the enhancement of academic research.

**Executive Vice President for Health Affairs and Vice Provost** – The Chief Medical Officer and the Office of the Vice Provost promote and pursue excellence in the University's health and clinical units, oversee all Health Affairs units at UT Tyler. This office maintains an active role in the application and dissemination of health policy, the development of new health related degree programs, and the enhancement of health and clinical research.

**Executive Vice President and Chief Business Officer** – The Chief Business Officer is responsible for all financial and shared University business and safety functions, including human resources, information technology, information security, safety and emergency management, and capital planning.

**Research and Graduate Studies** – The Senior Vice President for Research and Dean of the Graduate School facilitates, enhances and strengthens faculty and student research and scholarship by providing pre-award and post-award services. The Graduate School coordinates recruiting and admissions for over 40 graduate degree and certificate programs

**Student Success** – The Office of the Senior Vice President for Student Success provides oversight for co-curricular and extracurricular programs, services and support related to all aspects of campus life.

**Advancement** - The Chief Development Officer and the Office of Advancement supports the University's fundraising efforts, working closely with the University's deans and program directors.

## UT Tyler – Descriptions of Functional Units, continued

**Marketing** - The Chief Communications Officer and the Office of Marketing provide strategic leadership that shapes the character, direction and underlying principles guiding the University's institutional communications; takes primary responsibility for organizing University-wide resources, brand identity and positioning, internal and external communications, message content, media visibility/media relations and crisis communication; and fully integrates these efforts in service to the University mission and vision.

**Internal Audit** - The Chief Audit Executive and the Office of Internal Audit enhance and protect organizational value by providing risk-based, objective assurance and advice to UT Tyler and UT System executive management relating to the achievement of the University's strategic and operational objectives.

**Legal Affairs** - The Chief Legal Officer and the Office of Legal Affairs provide general counsel to UT Tyler and the president, administrative officers, faculty, and staff when acting within the course and scope of their employment. Additionally, the office facilitates contract administration.

**Athletics** - Responsible for overall administration and supervision of the University's intercollegiate athletics program.

## **Budget Overview - Biennial Amounts**

## 88th Regular Session, Agency Submission, Version 1

Automated Budget and Evaluation System of Texas (ABEST)

			750 T	he University of	Texas at Tyler						
	GENERAL REVENUE FUNDS		Appropriation Years: 2024-25  GR DEDICATED FEDERAL FUNDS		OTHER FUNDS		ALL FU	INDS	EXCEPTIONAL ITEM FUNDS		
	2022-23	2024-25	2022-23	2024-25	2022-23	2024-25	2022-23	2024-25	2022-23	2024-25	2024-25
Goal: 1. Provide Instructional and Operations Support											
1.1.1. Operations Support	38,357,727		16,679,641						55,037,368		
1.1.3. Staff Group Insurance Premiums			2,712,810	3,085,761					2,712,810	3,085,761	
1.1.4. Workers' Compensation Insurance	85,504	85,504							85,504	85,504	
1.1.6. Texas Public Education Grants			2,995,544	3,288,532					2,995,544	3,288,532	!
Total, Goal	38,443,231	85,504	22,387,995	6,374,293					60,831,226	6,459,797	•
Goal: 2. Provide Infrastructure Support											
2.1.1. E&G Space Support	8,857,845								8,857,845		
2.1.2. Ccap Revenue Bonds	24,103,417	27,506,906							24,103,417	27,506,906	i
Total, Goal	32,961,262	27,506,906							32,961,262	27,506,906	5
Goal: 3. Provide Non-formula Support											
3.1.1. Palestine Campus	258,984	258,984							258,984	258,984	ļ
3.1.2. Longview Campus	696,188	696,188							696,188	696,188	}
3.4.1. Institutional Enhancement	6,505,684	6,505,684							6,505,684	6,505,684	ļ
3.4.2. Palestine Campus Public Safety	200,000								200,000		
3.5.1. Exceptional Item Request											10,700,000
Total, Goal	7,660,856	7,460,856							7,660,856	7,460,856	10,700,000
Goal: 6. Research Funds											
6.1.1. Comprehensive Research Fund	215,110								215,110		
Total, Goal	215,110								215,110		
Total, Agency	79,280,459	35,053,266	22,387,995	6,374,293					101,668,454	41,427,559	10,700,000

511.9

39.5

511.9

**Total FTEs** 

## 2.A. Summary of Base Request by Strategy

88th Regular Session, Agency Submission, Version 1

Automated Budget and Evaluation System of Texas (ABEST)

## 750 The University of Texas at Tyler

Goal / Objective / STRATEGY	Exp 2021	Est 2022	Bud 2023	Req 2024	Req 2025
1 Provide Instructional and Operations Support					
1 Provide Instructional and Operations Support					
1 OPERATIONS SUPPORT (1)	23,945,175	26,985,163	28,052,205	0	0
3 STAFF GROUP INSURANCE PREMIUMS	1,244,714	1,299,657	1,413,153	1,497,942	1,587,819
4 WORKERS' COMPENSATION INSURANCE	42,752	42,752	42,752	42,752	42,752
6 TEXAS PUBLIC EDUCATION GRANTS	1,627,361	1,497,772	1,497,772	1,575,047	1,713,485
TOTAL, GOAL 1	\$26,860,002	\$29,825,344	\$31,005,882	\$3,115,741	\$3,344,056
<ul> <li>Provide Infrastructure Support</li> <li>1 Provide Operation and Maintenance of E&amp;G Space</li> </ul>					
1 E&G SPACE SUPPORT (1)	4,028,493	4,428,923	4,428,922	0	0
2 CCAP REVENUE BONDS	9,869,900	9,869,250	14,234,167	13,781,828	13,725,078
TOTAL, GOAL 2	\$13,898,393	\$14,298,173	\$18,663,089	\$13,781,828	\$13,725,078

2.A. Page 1 of 3

<sup>(1) -</sup> Formula funded strategies are not requested in 2024-25 because amounts are not determined by institutions.

## 2.A. Summary of Base Request by Strategy

88th Regular Session, Agency Submission, Version 1

Automated Budget and Evaluation System of Texas (ABEST)

## 750 The University of Texas at Tyler

Goal / Objective / STRATEGY	Exp 2021	Est 2022	Bud 2023	Req 2024	Req 2025
3 Provide Non-formula Support					
1INSTRUCTIONAL SUPPORT					
1 PALESTINE CAMPUS	183,110	129,492	129,492	129,492	129,492
2 LONGVIEW CAMPUS	493,065	348,094	348,094	348,094	348,094
4 INSTITUTIONAL SUPPORT					
1 INSTITUTIONAL ENHANCEMENT	3,252,842	3,252,842	3,252,842	3,252,842	3,252,842
2 PALESTINE CAMPUS PUBLIC SAFETY	0	200,000	0	0	0
5 Exceptional Item Request					
1 EXCEPTIONAL ITEM REQUEST	0	0	0	0	0
TOTAL, GOAL 3	\$3,929,017	\$3,930,428	\$3,730,428	\$3,730,428	\$3,730,428
6 Research Funds					
1 Comprehensive Research Fund					
1 COMPREHENSIVE RESEARCH FUND	100,099	107,555	107,555	0	0

2.A. Page 2 of 3

## 2.A. Summary of Base Request by Strategy

88th Regular Session, Agency Submission, Version 1

Automated Budget and Evaluation System of Texas (ABEST)

Goal / Objective / STRATEGY	Exp 2021	Est 2022	Bud 2023	Req 2024	Req 2025
TOTAL, GOAL 6	\$100,099	\$107,555	\$107,555	\$0	\$0
TOTAL, AGENCY STRATEGY REQUEST	\$44,787,511	\$48,161,500	\$53,506,954	\$20,627,997	\$20,799,562
TOTAL, AGENCY RIDER APPROPRIATIONS REQUEST*				\$0	\$0
GRAND TOTAL, AGENCY REQUEST	\$44,787,511	\$48,161,500	\$53,506,954	\$20,627,997	\$20,799,562
METHOD OF FINANCING:					
General Revenue Funds:					
1 General Revenue Fund	33,436,864	37,558,413	41,722,046	17,555,008	17,498,258
SUBTOTAL	\$33,436,864	\$37,558,413	\$41,722,046	\$17,555,008	\$17,498,258
General Revenue Dedicated Funds:					
770 Est. Other Educational & General	11,350,647	10,603,087	11,784,908	3,072,989	3,301,304
SUBTOTAL	\$11,350,647	\$10,603,087	\$11,784,908	\$3,072,989	\$3,301,304
TOTAL, METHOD OF FINANCING	\$44,787,511	\$48,161,500	\$53,506,954	\$20,627,997	\$20,799,562

<sup>\*</sup>Rider appropriations for the historical years are included in the strategy amounts.

88th Regular Session, Agency Submission, Version 1  $\,$ 

Automated Budget and Evaluation System of Texas (ABEST)

Agency code: 750	Agency name: The Univ	ersity of Texas at Tyle	r		
METHOD OF FINANCING	Exp 2021	Est 2022	Bud 2023	Req 2024	Req 2025
GENERAL REVENUE					
1 General Revenue Fund					
REGULAR APPROPRIATIONS					
Regular Appropriations from MOF Table (2020-21 G	SAA) \$36,056,229	\$0	\$0	\$0	\$0
Regular Appropriations from MOF Table (2022-23 G	GAA) \$0	\$35,707,739	\$35,506,805	\$0	\$0
Regular Appropriations	\$0	\$0	\$0	\$17,555,008	\$17,498,258
RIDER APPROPRIATION					
Article IX Section 17.47 Additional Funding for forn	nula funding \$0	\$1,850,674	\$1,850,674	\$0	\$0
TRANSFERS					
SB 8, 3rd Called Session, 87th Legislature, Section 1	0 \$0	\$0	\$4,364,567	\$0	\$0
<b>Comments:</b> Proportional share of transfer from with SB52 CCAP authorizations	THECB for funding associated				

88th Regular Session, Agency Submission, Version 1  $\,$ 

Automated Budget and Evaluation System of Texas (ABEST)

Agency code:	750	Agency name:	The Unive	rsity of Texas at Tyler			
METHOD OF FI	NANCING		Exp 2021	Est 2022	Bud 2023	Req 2024	Req 2025
GENERAL R	REVENUE PPLEMENTAL, SPECIAL OR EME	ERGENCY APPROPRIATIONS					
1	HB 2, 87th Leg, Regular Session	\$6	(2,619,365)	\$0	\$0	\$0	\$0
TOTAL,	General Revenue Fund	\$3	33,436,864	\$37,558,413	\$41,722,046	\$17,555,008	\$17,498,258
TOTAL, ALL	GENERAL REVENUE	\$3	33,436,864	\$37,558,413	\$41,722,046	\$17,555,008	\$17,498,258
GENERAL R	REVENUE FUND - DEDICATED						
	Dedicated - Estimated Other Educ	ational and General Income Accou	nt No. 770				
Ī	Regular Appropriations from MOF		10,928,096	\$0	\$0	\$0	\$0
1	Regular Appropriations from MOF	Table (2022-23 GAA)	\$0	\$11,475,323	\$11,476,958	\$0	\$0
1	Regular Appropriations from MOF	Table	\$0	\$0	\$0	\$3,072,989	\$3,301,304

88th Regular Session, Agency Submission, Version 1  $\,$ 

Automated Budget and Evaluation System of Texas (ABEST)

Agency code: 750	Agency name: The Univers	sity of Texas at Tyler			
METHOD OF FINANCING	Exp 2021	Est 2022	Bud 2023	Req 2024	Req 2025
GENERAL REVENUE FUND - DEDICATED					
BASE ADJUSTMENT					
Revised Receipts					
	\$422,551	\$(872,236)	\$307,950	\$0	\$0
OTAL, GR Dedicated - Estimated Other Educational an	nd General Income Account No. 7	770			
	\$11,350,647	\$10,603,087	\$11,784,908	\$3,072,989	\$3,301,304
OTAL GENERAL REVENUE FUND - DEDICATED - 704, 708	s & 770				
	\$11,350,647	\$10,603,087	\$11,784,908	\$3,072,989	\$3,301,304
OTAL, ALL GENERAL REVENUE FUND - DEDICATED					
	\$11,350,647	\$10,603,087	\$11,784,908	\$3,072,989	\$3,301,304
OTAL, GR & GR-DEDICATED FUNDS					
	\$44,787,511	\$48,161,500	\$53,506,954	\$20,627,997	\$20,799,562
ERAND TOTAL	\$44,787,511	\$48,161,500	\$53,506,954	\$20,627,997	\$20,799,562

88th Regular Session, Agency Submission, Version 1 Automated Budget and Evaluation System of Texas (ABEST)

Agency code: 750	Agency name: The University	y of Texas at Tyler			
METHOD OF FINANCING	Exp 2021	Est 2022	Bud 2023	Req 2024	Req 2025
FULL-TIME-EQUIVALENT POSITIONS					
REGULAR APPROPRIATIONS					
Regular Appropriations from MOF Table (2020-21 GAA)	465.9	0.0	0.0	0.0	0.0
Regular Appropriations from MOF Table (2022-23 GAA)	0.0	429.1	429.1	0.0	0.0
Regular Appropriations from MOF Table RIDER APPROPRIATION	0.0	0.0	0.0	511.9	511.9
Article IX Section 17.47 Additional Funding for formula funding FTE Adjustment	0.0	37.0	37.0	0.0	0.0
Art IX, Sec 6.10(a)(1), Board or Administrator FTE Adjustment (2022-23 GAA)	0.0	0.0	45.8	0.0	0.0
UNAUTHORIZED NUMBER OVER (BELOW) CAP					
Unauthorized Number Over (Below) Cap	(76.7)	(23.6)	0.0	0.0	0.0
TOTAL, ADJUSTED FTES	389.2	442.5	511.9	511.9	511.9

NUMBER OF 100% FEDERALLY FUNDED FTEs

## 2.C. Summary of Base Request by Object of Expense

88th Regular Session, Agency Submission, Version 1 Automated Budget and Evaluation System of Texas (ABEST)

OBJECT OF EXPENSE	Exp 2021	Est 2022	Bud 2023	BL 2024	BL 2025
1001 SALARIES AND WAGES	\$9,932,980	\$13,476,337	\$14,548,986	\$2,537,026	\$2,537,026
1002 OTHER PERSONNEL COSTS	\$2,677,435	\$2,959,297	\$3,150,099	\$2,329,262	\$2,419,139
1005 FACULTY SALARIES	\$20,584,780	\$20,060,803	\$19,978,187	\$404,834	\$404,834
2008 DEBT SERVICE	\$9,869,900	\$9,869,250	\$14,234,167	\$13,781,828	\$13,725,078
2009 OTHER OPERATING EXPENSE	\$1,722,416	\$1,795,813	\$1,595,515	\$1,575,047	\$1,713,485
OOE Total (Excluding Riders)	\$44,787,511	\$48,161,500	\$53,506,954	\$20,627,997	\$20,799,562
OOE Total (Riders) Grand Total	\$44,787,511	\$48,161,500	\$53,506,954	\$20,627,997	\$20,799,562

88th Regular Session, Agency Submission, Version 1 Automated Budget and Evaluation system of Texas (ABEST)

Goal/ Obje	ective / Outcome	Exp 2021	Est 2022	Bud 2023	BL 2024	BL 2025
	de Instructional and Operations Support					
1	Provide Instructional and Operations Support					
KEY	1 % 1st-time, Full-time, Degree-seeking F	rsh Earn Degree in 6 Yrs				
		42.20%	44.00%	45.00%	46.00%	47.00%
	2 % 1st-time, Full-time, Degree-seeking W	hite Frsh Earn Degree in 6 Yrs				
		50.90%	51.00%	52.00%	53.00%	54.00%
	3 % 1st-time, Full-time, Degree-seeking H	lisp Frsh Earn Degree in 6 Yrs				
		42.50%	45.90%	46.40%	46.90%	47.40%
	4 % 1st-time, Full-time, Degree-seeking B	lack Frsh Earn Degree in 6 Yrs				
		30.60%	37.20%	37.70%	38.20%	38.70%
	5 % 1st-time, Full-time, Degree-seeking O	ther Frshmn Earn Deg in 6 Yrs				
		26.90%	23.90%	24.40%	24.90%	25.40%
KEY	6 % 1st-time, Full-time, Degree-seeking F		23.5070	21.1070	21.5070	23.1076
		36.30%	44.70%	45.20%	45.70%	46.20%
	7 % 1st-time, Full-time, Degree-seeking W		11.7070	13.2070	13.7070	10.2070
		38.60%	46.10%	46.60%	47.10%	47.60%
	8 % 1st-time, Full-time, Degree-seeking H		40.1070	40.0076	47.1070	47.0076
	7 / 1st time, I am time, Degree seeming II	34.50%	27 (00/	29 100/	29 (00/	20.100/
	9 % 1st-time, Full-time, Degree-seeking B		37.60%	38.10%	38.60%	39.10%
	7 70 1st-time, Fun-time, Degree-seeking D	_	20.000/	20.400/	20.000/	40.4007
	10 % 1st-time, Full-time, Degree-seeking O	33.30%	38.90%	39.40%	39.90%	40.40%
	10 % 1st-time, run-time, Degree-seeking O	_				
IZENZ	41 P. C. P. A. C. F.H.C. P.	29.70%	51.90%	52.40%	52.90%	53.40%
KEY	11 Persistence Rate 1st-time, Full-time, Deg	_				
		61.90%	64.50%	65.00%	65.50%	66.00%
	12 Persistence 1st-time, Full-time, Degree-s	eeking White Frsh after 1 Yr				
		67.30%	68.70%	69.20%	69.70%	70.20%

88th Regular Session, Agency Submission, Version 1 Automated Budget and Evaluation system of Texas (ABEST)

Goal/ Obj	iective / O	utcome	Exp 2021	Est 2022	Bud 2023	BL 2024	BL 2025
	13	Persistence 1st-time, Full-time, Degree-se	eking Hisp Frsh after 1 Yr				
	14	Dougistance 1st time Evil time Degree se	59.70%	62.70%	63.20%	63.70%	64.20%
	14	Persistence 1st-time, Full-time, Degree-se	_				
	15	Persistence 1st-time, Full-time, Degree-se	50.80% eeking Other Frsh after 1 Yr	60.90%	61.40%	61.90%	62.40%
	10	r erossence ase came, a un came, a egree se	_	52 (00/	57,000/	57,500/	57.000/
	16	Percent of Semester Credit Hours Compl	55.50% leted	53.60%	56.00%	56.50%	57.00%
			96.39%	96.22%	96.00%	96.00%	96.00%
KEY	17	Certification Rate of Teacher Education (	Graduates				
			96.70%	95.06%	95.56%	96.06%	96.56%
	18	Percentage of Underprepared Students S	atisfy TSI Obligation in Math				
			78.90%	79.96%	90.00%	90.00%	90.00%
	19	Percentage of Underprepared Students S	atisfy TSI Obligation in Writing				
			14.30%	80.28%	100.00%	100.00%	100.00%
	20	Percentage of Underprepared Students S	atisfy TSI Obligation in Reading				
			50.00%	82.48%	82.98%	83.48%	83.98%
KEY	21	% of Baccalaureate Graduates Who Are	1st Generation College Graduates				
			55.60%	54.70%	55.20%	55.70%	56.20%
KEY	22	Percent of Transfer Students Who Gradu	aate within 4 Years				
			68.30%	66.80%	67.30%	67.80%	68.30%
KEY	23	Percent of Transfer Students Who Gradu	aate within 2 Years				
			41.40%	31.40%	31.90%	32.40%	32.90%
KEY	24	% Lower Division Semester Credit Hour	rs Taught by Tenured/Tenure-Trac	ek			
			44.50%	34.00%	34.50%	35.00%	35.50%
KEY	25	State Licensure Pass Rate of Engineering	g Graduates				
			48.40%	45.12%	45.62%	46.12%	46.62%

88th Regular Session, Agency Submission, Version 1 Automated Budget and Evaluation system of Texas (ABEST)

Goal/ Obje	ective / Outcome	Exp 2021	Est 2022	Bud 2023	BL 2024	BL 2025
KEY	26 State Licensure Pass Rate of Nursing Gradu	ates				
		87.02%	92.15%	92.65%	93.15%	93.65%
KEY	27 Dollar Value of External or Sponsored Rese	arch Funds (in Millions)				
		1.20	1.30	1.30	1.30	1.30
	28 External Research Funds As Percentage Ap	propriated for Research				
		1,204.72%	1,220.29%	1,220.29%	1,220.29%	1,220.29%

## 2.E. Summary of Exceptional Items Request

88th Regular Session, Agency Submission, Version 1 Automated Budget and Evaluation System of Texas (ABEST) DATE: 10/18/2022 TIME: 2:44:16PM

Agency code: 750 Agency name: The University of Texas at Tyler

		2024			2025	Biennium		
Priority Item	GR and GR/GR Dedicated	All Funds	FTEs	GR and GR Dedicated	All Funds	FTEs	GR and GR Dedicated	All Funds
1 Fisch College of Pharmacy	\$1,600,000	\$1,600,000	15.0	\$1,600,000	\$1,600,000	15.0	\$3,200,000	\$3,200,000
2 School of Nursing	\$5,000,000	\$5,000,000	12.0	\$2,500,000	\$2,500,000	24.5	\$7,500,000	\$7,500,000
Total, Exceptional Items Request	\$6,600,000	\$6,600,000	27.0	\$4,100,000	\$4,100,000	39.5	\$10,700,000	\$10,700,000
Method of Financing General Revenue General Revenue - Dedicated Federal Funds Other Funds	\$6,600,000	\$6,600,000		\$4,100,000	\$4,100,000		\$10,700,000	\$10,700,000
	\$6,600,000	\$6,600,000		\$4,100,000	\$4,100,000		\$10,700,000	\$10,700,000
Full Time Equivalent Positions			27.0			39.5		

Number of 100% Federally Funded FTEs

## 2.F. Summary of Total Request by Strategy

88th Regular Session, Agency Submission, Version 1 Automated Budget and Evaluation System of Texas (ABEST) DATE:

10/18/2022

TIME: 2:44:16PM

Agency code: 750 Agency name: Th	e University of Texas at Tyl	er				
Goal/Objective/STRATEGY	Base 2024	Base 2025	Exceptional 2024	Exceptional 2025	Total Request 2024	Total Request 2025
1 Provide Instructional and Operations Support						
1 Provide Instructional and Operations Support						
1 OPERATIONS SUPPORT	\$0	\$0	\$0	\$0	\$0	\$0
3 STAFF GROUP INSURANCE PREMIUMS	1,497,942	1,587,819	0	0	1,497,942	1,587,819
4 WORKERS' COMPENSATION INSURANCE	42,752	42,752	0	0	42,752	42,752
6 TEXAS PUBLIC EDUCATION GRANTS	1,575,047	1,713,485	0	0	1,575,047	1,713,485
TOTAL, GOAL 1	\$3,115,741	\$3,344,056	\$0	\$0	\$3,115,741	\$3,344,056
2 Provide Infrastructure Support						
1 Provide Operation and Maintenance of E&G Space						
1 E&G SPACE SUPPORT	0	0	0	0	0	0
2 CCAP REVENUE BONDS	13,781,828	13,725,078	0	0	13,781,828	13,725,078
TOTAL, GOAL 2	\$13,781,828	\$13,725,078	\$0	\$0	\$13,781,828	\$13,725,078
3 Provide Non-formula Support						
1 INSTRUCTIONAL SUPPORT						
1 PALESTINE CAMPUS	129,492	129,492	0	0	129,492	129,492
2 LONGVIEW CAMPUS	348,094	348,094	0	0	348,094	348,094
4 INSTITUTIONAL SUPPORT						
1 INSTITUTIONAL ENHANCEMENT	3,252,842	3,252,842	0	0	3,252,842	3,252,842
2 PALESTINE CAMPUS PUBLIC SAFETY	0	0	0	0	0	0
5 Exceptional Item Request						
1 EXCEPTIONAL ITEM REQUEST	0	0	6,600,000	4,100,000	6,600,000	4,100,000
TOTAL, GOAL 3	\$3,730,428	\$3,730,428	\$6,600,000	\$4,100,000	\$10,330,428	\$7,830,428

## 2.F. Summary of Total Request by Strategy

88th Regular Session, Agency Submission, Version 1 Automated Budget and Evaluation System of Texas (ABEST) DATE : TIME :

10/18/2022 2:44:16PM

Agency code: 750	Agency name:	The University of Texas at Tyler					
Goal/Objective/STRATEGY		Base 2024	Base 2025	Exceptional 2024	Exceptional 2025	Total Request 2024	Total Request 2025
6 Research Funds							
1 Comprehensive Research Fund							
1 COMPREHENSIVE RESEARCH FUN	ND	\$0	\$0	\$0	\$0	\$0	\$0
TOTAL, GOAL 6		\$0	\$0	\$0	\$0	\$0	\$0
TOTAL, AGENCY STRATEGY REQUEST		\$20,627,997	\$20,799,562	\$6,600,000	\$4,100,000	\$27,227,997	\$24,899,562
TOTAL, AGENCY RIDER APPROPRIATIONS REQUEST							
GRAND TOTAL, AGENCY REQUEST		\$20,627,997	\$20,799,562	\$6,600,000	\$4,100,000	\$27,227,997	\$24,899,562

## 2.F. Summary of Total Request by Strategy

88th Regular Session, Agency Submission, Version 1 Automated Budget and Evaluation System of Texas (ABEST) DATE:

10/18/2022

TIME: 2:44:16PM

Agency code:	750	Agency name:	The University of Texas at Tyl	er				
Goal/Objective/SI	TRATEGY		Base 2024	Base 2025	Exceptional 2024	Exceptional 2025	Total Request 2024	Total Request 2025
General Revenue F	unds:							
1 General Rev	venue Fund		\$17,555,008	\$17,498,258	\$6,600,000	\$4,100,000	\$24,155,008	\$21,598,258
			\$17,555,008	\$17,498,258	\$6,600,000	\$4,100,000	\$24,155,008	\$21,598,258
General Revenue D	edicated Funds:							
770 Est. Other F	Educational & General		3,072,989	3,301,304	0	0	3,072,989	3,301,304
			\$3,072,989	\$3,301,304	\$0	\$0	\$3,072,989	\$3,301,304
TOTAL, METHO	OD OF FINANCING		\$20,627,997	\$20,799,562	\$6,600,000	\$4,100,000	\$27,227,997	\$24,899,562
FULL TIME EQUI	IVALENT POSITION	s	511.9	511.9	27.0	39.5	538.9	551.4

Date: 10/18/2022 Time: 2:44:16PM

Agency co	ode: 750 Agend	cy name: The University of Te	xas at Tyler			
Goal/ Obje	ective / Outcome BL 2024	BL 2025	Excp 2024	Excp 2025	Total Request 2024	Total Request 2025
1 1	Provide Instructional and Operations  Provide Instructional and Operations					
KEY	1 % 1st-time, Full-time, Degree-	seeking Frsh Earn Degree in 6	6 Yrs			
	46.00%	47.00%			46.00%	47.00%
	2 % 1st-time, Full-time, Degree-	seeking White Frsh Earn Deg	ree in 6 Yrs			
	53.00%	54.00%			53.00%	54.00%
	3 % 1st-time, Full-time, Degree-	seeking Hisp Frsh Earn Degre	ee in 6 Yrs			
	46.90%	47.40%			46.90%	47.40%
	4 % 1st-time, Full-time, Degree-	seeking Black Frsh Earn Degr	ree in 6 Yrs			
	38.20%	38.70%			38.20%	38.70%
	5 % 1st-time, Full-time, Degree-	seeking Other Frshmn Earn D	Deg in 6 Yrs			
	24.90%	25.40%			24.90%	25.40%
KEY	6 % 1st-time, Full-time, Degree-	seeking Frsh Earn Degree in 4	1 Yrs			
	45.70%	46.20%			45.70%	46.20%
	7 % 1st-time, Full-time, Degree-	seeking White Frsh Earn Deg	ree in 4 Yrs			
	47.10%	47.60%			47.10%	47.60%
	8 % 1st-time, Full-time, Degree-	seeking Hisp Frsh Earn Degre	ee in 4 Yrs			
	38.60%	39.10%			38.60%	39.10%

Date: 10/18/2022 Time: 2:44:16PM

Agency co	ode: 750	Agency name: The University of Te	exas at Tyler			
Goal/ Obje	ective / Outcome				T. 4. I.	Total
	BL 2024	BL 2025	Excp 2024	Excp 2025	Total Request 2024	Request 2025
	9 % 1st-time, Full-time	Degree-seeking Black Frsh Earn Degr	ree in 4 Yrs			
	39.90%	40.40%			39.90%	40.40%
	10 % 1st-time, Full-time	Degree-seeking Other Frsh Earn Deg	ree in 4 Yrs			
	52.90%	53.40%			52.90%	53.40%
KEY	11 Persistence Rate 1st-t	ime, Full-time, Degree-seeking Frsh af	ter 1 Yr			
	65.50%	66.00%			65.50%	66.00%
	12 Persistence 1st-time, l	Full-time, Degree-seeking White Frsh a	after 1 Yr			
	69.70%	70.20%			69.70%	70.20%
	13 Persistence 1st-time, l	Full-time, Degree-seeking Hisp Frsh af	ter 1 Yr			
	63.70%	64.20%			63.70%	64.20%
	14 Persistence 1st-time, 1	Full-time, Degree-seeking Black Frsh a	fter 1 Yr			
	61.90%	62.40%			61.90%	62.40%
	15 Persistence 1st-time, l	Full-time, Degree-seeking Other Frsh a	after 1 Yr			
	56.50%	57.00%			56.50%	57.00%
	16 Percent of Semester C	Credit Hours Completed				
	96.00%	96.00%			96.00%	96.00%
KEY	17 Certification Rate of	Teacher Education Graduates				
	96.06%	96.56%			96.06%	96.56%

Date: 10/18/2022 Time: 2:44:16PM

Agency code:	750	Agency name: T	he University of Texas at Tyl	er			
Goal/ <i>Objectiv</i>	В	BL 924	BL 2025	Excp 2024	Excp 2025	Total Request 2024	Total Request 2025
	18 Percentage of U	Inderprepared Students Sa	ntisfy TSI Obligation in Matl	h			
	9	0.00%	90.00%			90.00%	90.00%
	19 Percentage of U	Inderprepared Students Sa	ntisfy TSI Obligation in Writ	ing			
	10	0.00%	100.00%			100.00%	100.00%
	20 Percentage of U	Inderprepared Students Sa	ntisfy TSI Obligation in Read	ling			
	8	3.48%	83.98%			83.48%	83.98%
KEY	21 % of Baccalaur	reate Graduates Who Are	st Generation College Grad	uates			
	5	5.70%	56.20%			55.70%	56.20%
KEY	22 Percent of Tran	sfer Students Who Gradu	ate within 4 Years				
	6	7.80%	68.30%			67.80%	68.30%
KEY	23 Percent of Tran	sfer Students Who Gradu	ate within 2 Years				
	3	2.40%	32.90%			32.40%	32.90%
KEY	24 % Lower Divis	sion Semester Credit Hour	s Taught by Tenured/Tenure	-Track			
	3	5.00%	35.50%			35.00%	35.50%
KEY	25 State Licensure	Pass Rate of Engineering	Graduates				
	4	6.12%	46.62%			46.12%	46.62%
KEY	26 State Licensure	Pass Rate of Nursing Gra	duates				
	9	3.15%	93.65%			93.15%	93.65%

Date: 10/18/2022 Time: 2:44:16PM

Agency code: 75	Agency	Agency name: The University of Texas at Tyler							
Goal/ Objective /	Outcome BL 2024	BL 2025	Excp 2024	Excp 2025	Total Request 2024	Total Request 2025			
KEY 27 Dollar Value of External or Sponsored Research Funds (in Millions)									
	1.30	1.30			1.30	1.30			
28	External Research Funds As Pe	rcentage Appropriated for R	esearch						
	1,220.29%	1,220.29%			1,220.29%	1,220.29%			

## 3.A. Strategy Request

88th Regular Session, Agency Submission, Version 1 Automated Budget and Evaluation System of Texas (ABEST)

## 750 The University of Texas at Tyler

GOAL: 1 Provide Instructional and Operations Support

OBJECTIVE: 1 Provide Instructional and Operations Support

STRATEGY: 1 Operations Support

Service Categories:

Service: 19 Income: A.2

Age: B.3

CODE DESCRIPTION		Exp 2021	Est 2022	Bud 2023	(1) BL 2024	(1) BL 2025
Output Measures:						
1 Number of Undergraduate Degrees Awarded		1,900.00	1,914.00	1,937.93	1,962.15	1,986.68
2 Number of Minority Gradua	ites	964.00	625.00	632.81	640.72	648.73
3 Number of Underprepared S Obligation in Math	Students Who Satisfy TSI	31.00	48.00	48.00	48.00	48.00
4 Number of Underprepared S Obligation in Writing	Students Who Satisfy TSI	16.00	23.00	23.00	23.00	23.00
5 Number of Underprepared S Obligation in Reading	Students Who Satisfy TSI	16.00	49.00	49.00	49.00	49.00
6 Number of Two-Year Colle	ge Transfers Who Graduate	1,032.00	981.00	996.45	996.45	996.45
Efficiency Measures:						
KEY 1 Administrative Cost As a Pe	ercent of Operating Budget	9.16%	9.19 %	9.22 %	9.50 %	9.50 %
KEY 2 Avg Cost of Resident Under 15 SCH	graduate Tuition and Fees for	4,530.00	4,694.00	4,816.00	4,941.00	5,070.00
Explanatory/Input Measures:						
1 Student/Faculty Ratio		18.32	21.69	21.00	21.00	21.00
2 Number of Minority Studen	ts Enrolled	3,238.00	3,331.00	3,381.00	3,432.00	3,483.00
3 Number of Community Col	lege Transfers Enrolled	3,286.00	3,130.00	3,177.00	3,225.00	3,273.00
4 Number of Semester Credit	Hours Completed	96,033.00	93,168.00	95,031.00	96,932.00	98,871.00

<sup>(1) -</sup> Formula funded strategies are not requested in 2024-25 because amounts are not determined by institutions.

<sup>3.</sup>A. Page 1 of 27

Age: B.3

Income: A.2

# 3.A. Strategy Request

88th Regular Session, Agency Submission, Version 1 Automated Budget and Evaluation System of Texas (ABEST)

## 750 The University of Texas at Tyler

1 Provide Instructional and Operations Support 1 Provide Instructional and Operations Support Service Categories: OBJECTIVE:

Service: 19 1 Operations Support STRATEGY:

CODE DESCRIPTION	Exp 2021	Est 2022	Bud 2023	(1) BL 2024	(1) BL 2025
5 Number of Semester Credit Hours	99,980.00	97,033.00	98,974.00	100,593.00	102,972.00
6 Number of Students Enrolled as of the Twelfth Class Day	9,408.00	9,218.00	9,333.00	9,450.00	9,568.00
KEY 7 Average Student Loan Debt	18,910.00	18,881.00	19,117.00	19,356.00	19,598.00
KEY 8 Percent of Students with Student Loan Debt	49.00%	49.00 %	49.00 %	49.00 %	49.00 %
KEY 9 Average Financial Aid Award Per Full-Time Student	11,186.00	10,756.00	10,890.00	11,027.00	11,164.00
KEY 10 Percent of Full-Time Students Receiving Financial Aid	89.90%	80.40 %	85.20 %	85.20 %	85.20 %
Objects of Expense:					
1001 SALARIES AND WAGES	\$3,925,236	\$7,329,194	\$8,478,852	\$0	\$0
1005 FACULTY SALARIES	\$20,019,939	\$19,655,969	\$19,573,353	\$0	\$0
TOTAL, OBJECT OF EXPENSE	\$23,945,175	\$26,985,163	\$28,052,205	\$0	\$0
Method of Financing:					
1 General Revenue Fund	\$15,466,603	\$19,179,505	\$19,178,222	\$0	\$0
SUBTOTAL, MOF (GENERAL REVENUE FUNDS)	\$15,466,603	\$19,179,505	\$19,178,222	\$0	\$0
Method of Financing:					
770 Est. Other Educational & General	\$8,478,572	\$7,805,658	\$8,873,983	\$0	\$0
SUBTOTAL, MOF (GENERAL REVENUE FUNDS - DEDICATED)	\$8,478,572	\$7,805,658	\$8,873,983	<b>\$0</b>	\$0

<sup>(1) -</sup> Formula funded strategies are not requested in 2024-25 because amounts are not determined by institutions.

3.A. Page 2 of 27

GOAL:

88th Regular Session, Agency Submission, Version 1 Automated Budget and Evaluation System of Texas (ABEST)

### 750 The University of Texas at Tyler

GOAL: 1 Provide Instructional and Operations Support

OBJECTIVE: 1 Provide Instructional and Operations Support

Service Categories:

Service: 19

Income: A.2

Age: B.3

STRATEGY: 1 Operations Support

CODE DESCRIPTION	Exp 2021	Est 2022	Bud 2023	BL 2024	1) (1) BL 2025
TOTAL, METHOD OF FINANCE (INCLUDING RIDERS)				\$0	\$0
TOTAL, METHOD OF FINANCE (EXCLUDING RIDERS)	\$23,945,175	\$26,985,163	\$28,052,205	\$0	\$0
FULL TIME EQUIVALENT POSITIONS:	255.4	308.1	377.5	452.5	452.5

#### STRATEGY DESCRIPTION AND JUSTIFICATION:

The Instruction and Operations Formula provides funding for faculty salaries, departmental operating expense, library, instructional administration, research enhancement, student services and institutional support. The funds are distributed on a weighted semester credit hour basis. The rate per weighted semester credit hour is established by the Legislature each biennium.

#### **EXTERNAL/INTERNAL FACTORS IMPACTING STRATEGY:**

(1) - Formula funded strategies are not requested in 2024-25 because amounts are not determined by institutions.

3.A. Page 3 of 27

88th Regular Session, Agency Submission, Version 1 Automated Budget and Evaluation System of Texas (ABEST)

750 The University of Texas at Tyler

GOAL: 1 Provide Instructional and Operations Support

OBJECTIVE: 1 Provide Instructional and Operations Support

Service Categories:

STRATEGY: 1 Operations Support

Service: 19

Income: A.2

Age: B.3

CODE DESCRIPTION

Exp 2021

Est 2022

**Bud 2023** 

(1) BL 2024 (1) BL 2025

**EXPLANATION OF BIENNIAL CHANGE (includes Rider amounts):** 

STRATEGY BIENNIAL		BIENNIAL CHANGE		VATION OF BIENNIAL CHANGE  Explanation(s) of Amount (must specify MOFs and FTEs)
Base Spending (Est 2022 + Bud 2023) \$55,037,368	\$0 \$0	\$(55,037,368)	-	Formula funded strategies are not requested because amounts are not determined by institutions.

\$(55,037,368) Total of Explanation of Biennial Change

<sup>(1) -</sup> Formula funded strategies are not requested in 2024-25 because amounts are not determined by institutions.

88th Regular Session, Agency Submission, Version 1 Automated Budget and Evaluation System of Texas (ABEST)

### 750 The University of Texas at Tyler

GOAL: 1 Provide Instructional and Operations Support

OBJECTIVE: 1 Provide Instructional and Operations Support

3 Staff Group Insurance Premiums

Service Categories:

Service: 06

Income: A.2

Age: B.3

CODE DESCRIPT	ION	Exp 2021	Est 2022	Bud 2023	BL 2024	BL 2025
Objects of Expense:						
1002 OTHER PERSON	NEL COSTS	\$1,244,714	\$1,299,657	\$1,413,153	\$1,497,942	\$1,587,819
TOTAL, OBJECT OF EXPE	ENSE	\$1,244,714	\$1,299,657	\$1,413,153	\$1,497,942	\$1,587,819
Method of Financing:						
770 Est. Other Education	onal & General	\$1,244,714	\$1,299,657	\$1,413,153	\$1,497,942	\$1,587,819
SUBTOTAL, MOF (GENER	AL REVENUE FUNDS - DEDICATED)	\$1,244,714	\$1,299,657	\$1,413,153	\$1,497,942	\$1,587,819
TOTAL, METHOD OF FINA	ANCE (INCLUDING RIDERS)				\$1,497,942	\$1,587,819
TOTAL, METHOD OF FINA	ANCE (EXCLUDING RIDERS)	\$1,244,714	\$1,299,657	\$1,413,153	\$1,497,942	\$1,587,819

#### FULL TIME EQUIVALENT POSITIONS:

STRATEGY:

### STRATEGY DESCRIPTION AND JUSTIFICATION:

This strategy is to provide proportional share of staff group insurance premiums paid from Other Educational and General funds.

### EXTERNAL/INTERNAL FACTORS IMPACTING STRATEGY:

88th Regular Session, Agency Submission, Version 1 Automated Budget and Evaluation System of Texas (ABEST)

750 The University of Texas at Tyler

GOAL: 1 Provide Instructional and Operations Support

1 Provide Instructional and Operations Support OBJECTIVE:

3 Staff Group Insurance Premiums STRATEGY:

Service Categories:

Income: A.2

Age: B.3

DESCRIPTION CODE

Exp 2021

Est 2022

**Bud 2023** 

Service: 06

BL 2024

BL 2025

STRATEGY BIENNIA Base Spending (Est 2022 + Bud 2023)	L TOTAL - ALL FUNDS  Baseline Request (BL 2024 + BL 2025)	BIENNIAL CHANGE	EXPLAN \$ Amount	NATION OF BIENNIAL CHANGE  Explanation(s) of Amount (must specify MOFs and FTEs)
\$2,712,810	\$3,085,761	\$372,951	\$372,951	This strategy is to provide proportional share of staff group insurance premiums paid from Other Educational and General funds.
		-	\$372,951	Total of Explanation of Biennial Change

88th Regular Session, Agency Submission, Version 1 Automated Budget and Evaluation System of Texas (ABEST)

### 750 The University of Texas at Tyler

GOAL: 1 Provide Instructional and Operations Support

OBJECTIVE: 1 Provide Instructional and Operations Support

4 Workers' Compensation Insurance

Service Categories:

Service: 06

Income: A.2

Age: B.3

CODE DESCRIPTION	Exp 2021	Est 2022	<b>Bud 2023</b>	BL 2024	BL 2025
Objects of Expense:					
1002 OTHER PERSONNEL COSTS	\$42,752	\$42,752	\$42,752	\$42,752	\$42,752
TOTAL, OBJECT OF EXPENSE	\$42,752	\$42,752	\$42,752	\$42,752	\$42,752
Method of Financing:					
1 General Revenue Fund	\$42,752	\$42,752	\$42,752	\$42,752	\$42,752
SUBTOTAL, MOF (GENERAL REVENUE FUNDS)	\$42,752	\$42,752	\$42,752	\$42,752	\$42,752
TOTAL, METHOD OF FINANCE (INCLUDING RIDERS)				\$42,752	\$42,752
TOTAL, METHOD OF FINANCE (EXCLUDING RIDERS)	\$42,752	\$42,752	\$42,752	\$42,752	\$42,752

## FULL TIME EQUIVALENT POSITIONS:

STRATEGY:

### STRATEGY DESCRIPTION AND JUSTIFICATION:

The strategy funds the Worker's Compensation payments related to Educational and General funds.

## EXTERNAL/INTERNAL FACTORS IMPACTING STRATEGY:

88th Regular Session, Agency Submission, Version 1 Automated Budget and Evaluation System of Texas (ABEST)

750 The University of Texas at Tyler

GOAL: 1 Provide Instructional and Operations Support

OBJECTIVE: 1 Provide Instructional and Operations Support

4 Workers' Compensation Insurance

Service Categories:

Income: A.2

Age: B.3

CODE DESCRIPTION

STRATEGY:

Exp 2021

Est 2022

**Bud 2023** 

Service: 06

**BL 2024** 

BL 2025

STRATEGY BIENNIA	AL TOTAL - ALL FUNDS	BIENNIAL	EXPLAN	NATION OF BIENNIAL CHANGE
Base Spending (Est 2022 + Bud 2023)	Baseline Request (BL 2024 + BL 2025)	CHANGE	\$ Amount	Explanation(s) of Amount (must specify MOFs and FTEs)
\$85,504	\$85,504	\$0	\$0	This strategy funds the Worker's Compensation payments related to Educational and General funds.
		-	\$0	Total of Explanation of Biennial Change

88th Regular Session, Agency Submission, Version 1 Automated Budget and Evaluation System of Texas (ABEST)

### 750 The University of Texas at Tyler

GOAL: 1 Provide Instructional and Operations Support

OBJECTIVE: 1 Provide Instructional and Operations Support

6 Texas Public Education Grants

Service Categories:

Service: 20

Income: A.2

Age: B.3

CODE	DESCRIPTION	Exp 2021	Est 2022	Bud 2023	BL 2024	BL 2025
Objects of Ex	xpense:					
2009 O	ΓHER OPERATING EXPENSE	\$1,627,361	\$1,497,772	\$1,497,772	\$1,575,047	\$1,713,485
TOTAL, OB	JECT OF EXPENSE	\$1,627,361	\$1,497,772	\$1,497,772	\$1,575,047	\$1,713,485
Method of Fi	nancing:					
770 Es	t. Other Educational & General	\$1,627,361	\$1,497,772	\$1,497,772	\$1,575,047	\$1,713,485
SUBTOTAL	, MOF (GENERAL REVENUE FUNDS - DEDICATED)	\$1,627,361	\$1,497,772	\$1,497,772	\$1,575,047	\$1,713,485
TOTAL, ME	THOD OF FINANCE (INCLUDING RIDERS)				\$1,575,047	\$1,713,485
TOTAL, ME	THOD OF FINANCE (EXCLUDING RIDERS)	\$1,627,361	\$1,497,772	\$1,497,772	\$1,575,047	\$1,713,485

# FULL TIME EQUIVALENT POSITIONS:

STRATEGY:

### STRATEGY DESCRIPTION AND JUSTIFICATION:

This strategy represents tuition set aside for the Texas Public Education Grants program as required by Section 56.033 of the Texas Education Code.

### EXTERNAL/INTERNAL FACTORS IMPACTING STRATEGY:

88th Regular Session, Agency Submission, Version 1 Automated Budget and Evaluation System of Texas (ABEST)

750 The University of Texas at Tyler

GOAL: 1 Provide Instructional and Operations Support

OBJECTIVE: 1 Provide Instructional and Operations Support

6 Texas Public Education Grants

Service Categories:

Income: A.2

Age: B.3

CODE DESCRIPTION

STRATEGY:

Exp 2021

Est 2022

**Bud 2023** 

Service: 20

BL 2024

**BL 2025** 

STRATEGY BIENNIA Base Spending (Est 2022 + Bud 2023)	L TOTAL - ALL FUNDS  Baseline Request (BL 2024 + BL 2025)	BIENNIAL CHANGE		ATION OF BIENNIAL CHANGE Explanation(s) of Amount (must specify MOFs and FTEs)
\$2,995,544	\$3,288,532	\$292,988	\$292,988	This strategy represents tuition set aside for the Texas Public Education Grants program as required by Section 56.033 of the Texas Education Code.
		_	\$292,988	Total of Explanation of Biennial Change

88th Regular Session, Agency Submission, Version 1 Automated Budget and Evaluation System of Texas (ABEST)

## 750 The University of Texas at Tyler

GOAL: 2 Provide Infrastructure Support

1 Provide Operation and Maintenance of E&G Space OBJECTIVE:

Service Categories:

1 Educational and General Space Support STRATEGY: Service: 10 Income: A.2 Age: B.3

CODE DESCRIPTION	Exp 2021	Est 2022	Bud 2023	(1) BL 2024	(1) BL 2025
Efficiency Measures:					
1 Space Utilization Rate of Classrooms	29.00	29.00	30.00	30.00	30.00
2 Space Utilization Rate of Labs	26.00	26.00	27.00	27.00	27.00
Objects of Expense:					
1001 SALARIES AND WAGES	\$3,351,186	\$3,525,675	\$3,525,675	\$0	\$0
1002 OTHER PERSONNEL COSTS	\$677,307	\$903,248	\$903,247	\$0	\$0
TOTAL, OBJECT OF EXPENSE	\$4,028,493	\$4,428,923	\$4,428,922	\$0	\$0
Method of Financing:					
1 General Revenue Fund	\$4,028,493	\$4,428,923	\$4,428,922	\$0	\$0
SUBTOTAL, MOF (GENERAL REVENUE FUNDS)	\$4,028,493	\$4,428,923	\$4,428,922	\$0	\$0
TOTAL, METHOD OF FINANCE (INCLUDING RIDERS)				\$0	\$0
TOTAL, METHOD OF FINANCE (EXCLUDING RIDERS)	\$4,028,493	\$4,428,923	\$4,428,922	\$0	\$0
FULL TIME EQUIVALENT POSITIONS:	71.4	74.9	74.9	0.0	0.0

3.A. Page 11 of 27

<sup>(1) -</sup> Formula funded strategies are not requested in 2024-25 because amounts are not determined by institutions.

88th Regular Session, Agency Submission, Version 1 Automated Budget and Evaluation System of Texas (ABEST)

750 The University of Texas at Tyler

GOAL: 2 Provide Infrastructure Support

OBJECTIVE: 1 Provide Operation and Maintenance of E&G Space

Service Categories:

Age: B.3

STRATEGY:

Educational and General Space Support

Service: 10

Income: A.2

rige. B.s

CODE DESCRIPTION

Exp 2021

Est 2022

**Bud 2023** 

BL 2024

(1)

(1) BL 2025

#### STRATEGY DESCRIPTION AND JUSTIFICATION:

The Infrastructure Support formula distributes funding associated with plant-related formulas and utilities. This formula is driven by the predicted square feet for universities' educational and general activities produced by the Coordinating Board Space Projection Model. The portion of the formula related to utilities is adjusted to reflect differences in unit costs for purchased utilities, including electricity, natural gas, water and wastewater, and thermal energy.

#### EXTERNAL/INTERNAL FACTORS IMPACTING STRATEGY:

### **EXPLANATION OF BIENNIAL CHANGE (includes Rider amounts):**

STRATEGY BIENNIA	L TOTAL - ALL FUNDS	BIENNIAL	EXPLAN	IATION OF BIENNIAL CHANGE
Base Spending (Est 2022 + Bud 2023)	Baseline Request (BL 2024 + BL 2025)	CHANGE	\$ Amount	Explanation(s) of Amount (must specify MOFs and FTEs)
\$8,857,845	\$0	\$0 \$(8,857,845) \$(8,857,845)		Formula funded strategies are not requested in 2024-25 because amounts are not determined by institutions.
		_	\$(8,857,845)	Total of Explanation of Biennial Change

(1) - Formula funded strategies are not requested in 2024-25 because amounts are not determined by institutions.

3.A. Page 12 of 27

88th Regular Session, Agency Submission, Version 1 Automated Budget and Evaluation System of Texas (ABEST)

### 750 The University of Texas at Tyler

GOAL: 2 Provide Infrastructure Support

STRATEGY:

OBJECTIVE: 1 Provide Operation and Maintenance of E&G Space

2 Capital Construction Assistance Projects Revenue Bonds

Service Categories:

Service: 10

Income: A.2

0.0

Age: B.3

0.0

		7		D7 404 /	
CODE DESCRIPTION	Exp 2021	Est 2022	Bud 2023	BL 2024	BL 2025
Objects of Expense:	#0.0Z0.000	¢0.970.250	¢14.224.167	¢12.701.020	¢12.725.070
2008 DEBT SERVICE	\$9,869,900	\$9,869,250 <b>\$9,869,250</b>	\$14,234,167	\$13,781,828	\$13,725,078
TOTAL, OBJECT OF EXPENSE	\$9,869,900	\$7,007,230	\$14,234,167	\$13,781,828	\$13,725,078
Method of Financing:					
1 General Revenue Fund	\$9,869,900	\$9,869,250	\$14,234,167	\$13,781,828	\$13,725,078
SUBTOTAL, MOF (GENERAL REVENUE FUNDS)	\$9,869,900	\$9,869,250	\$14,234,167	\$13,781,828	\$13,725,078
TOTAL, METHOD OF FINANCE (INCLUDING RIDERS)				\$13,781,828	\$13,725,078
TOTAL, METHOD OF FINANCE (EXCLUDING RIDERS)	\$9,869,900	\$9,869,250	\$14,234,167	\$13,781,828	\$13,725,078

### STRATEGY DESCRIPTION AND JUSTIFICATION:

FULL TIME EQUIVALENT POSITIONS:

Debt service for outstanding Capital Construction Assistance Projects (CCAP) has been requested based on actual, known CCAP debt service requirements plus estimates for Senate Bill 52 authorizations.

#### EXTERNAL/INTERNAL FACTORS IMPACTING STRATEGY:

Internal factors include limited academic classroom and office space to support a growing student population and course and program inventory.

Age: B.3

## 3.A. Strategy Request

88th Regular Session, Agency Submission, Version 1 Automated Budget and Evaluation System of Texas (ABEST)

## 750 The University of Texas at Tyler

Exp 2021

Est 2022

GOAL: 2 Provide Infrastructure Support

DESCRIPTION

CODE

OBJECTIVE: 1 Provide Operation and Maintenance of E&G Space Service Categories:

STRATEGY: 2 Capital Construction Assistance Projects Revenue Bonds

Bud 2023 BL 2024 BL 2025

Income: A.2

Service: 10

STRATEGY BIENNIA  Base Spending (Est 2022 + Bud 2023)	L TOTAL - ALL FUNDS Baseline Request (BL 2024 + BL 2025)	BIENNIAL CHANGE	<u>EXPLAN</u> \$ Amount	NATION OF BIENNIAL CHANGE  Explanation(s) of Amount (must specify MOFs and FTEs)
\$24,103,417	\$27,506,906	\$3,403,489	\$3,403,489	Requested amount reflects estimated need for 2024-2025 and Proportional share of transfer from THECB for funding associated with SB52 CCAP authorizations
		•	\$3,403,489	Total of Explanation of Biennial Change

88th Regular Session, Agency Submission, Version 1 Automated Budget and Evaluation System of Texas (ABEST)

### 750 The University of Texas at Tyler

GOAL: 3 Provide Non-formula Support

OBJECTIVE: 1 INSTRUCTIONAL SUPPORT

1 Palestine Campus

STRATEGY:

Service Categories:

Service: 19

Income: A.2

Age: B.3

CODE DESCRIPTION	Exp 2021	Est 2022	<b>Bud 2023</b>	BL 2024	BL 2025
Objects of Expense:					
1005 FACULTY SALARIES	\$183,110	\$129,492	\$129,492	\$129,492	\$129,492
TOTAL, OBJECT OF EXPENSE	\$183,110	\$129,492	\$129,492	\$129,492	\$129,492
Method of Financing:					
1 General Revenue Fund	\$183,110	\$129,492	\$129,492	\$129,492	\$129,492
SUBTOTAL, MOF (GENERAL REVENUE FUNDS)	\$183,110	\$129,492	\$129,492	\$129,492	\$129,492
TOTAL, METHOD OF FINANCE (INCLUDING RIDERS)				\$129,492	\$129,492
TOTAL, METHOD OF FINANCE (EXCLUDING RIDERS)	\$183,110	\$129,492	\$129,492	\$129,492	\$129,492
FULL TIME EQUIVALENT POSITIONS:	1.9	1.2	1.2	1.2	1.2

### STRATEGY DESCRIPTION AND JUSTIFICATION:

The Palestine Campus special item supports faculty, operating costs, student services, and staff to provide baccalaureate degree programs in an educationally underserved area. The funding provides the resources necessary to operate a distant site campus until the point at which the campus can be self-sustaining.

### EXTERNAL/INTERNAL FACTORS IMPACTING STRATEGY:

Additional information for this strategy is available in Schedule 9, Special Item Information.

88th Regular Session, Agency Submission, Version 1 Automated Budget and Evaluation System of Texas (ABEST)

750 The University of Texas at Tyler

GOAL: 3 Provide Non-formula Support

1 INSTRUCTIONAL SUPPORT OBJECTIVE:

1 Palestine Campus

Service Categories:

Income: A.2

Age: B.3

DESCRIPTION CODE

STRATEGY:

Exp 2021

Est 2022

**Bud 2023** 

Service: 19

BL 2024

BL 2025

	L TOTAL - ALL FUNDS  Baseline Request (BL 2024 + BL 2025)	BIENNIAL CHANGE		NATION OF BIENNIAL CHANGE  Explanation(s) of Amount (must specify MOFs and FTEs)
\$258,984	\$258,984	\$0	\$0	The Palestine Campus supports providing baccalaureate degree programs in an educationally underserved area.
			\$0	Total of Explanation of Biennial Change

88th Regular Session, Agency Submission, Version 1 Automated Budget and Evaluation System of Texas (ABEST)

### 750 The University of Texas at Tyler

GOAL: 3 Provide Non-formula Support

OBJECTIVE: 1 INSTRUCTIONAL SUPPORT

STRATEGY:

2 Longview Campus

Service Categories:

Service: 19

Income: A.2

Age: B.3

CODE	DESCRIPTION	Exp 2021	Est 2022	Bud 2023	BL 2024	BL 2025
Objects of E	expense:					
1001 S.	ALARIES AND WAGES	\$111,334	\$72,752	\$72,752	\$72,752	\$72,752
1005 F	ACULTY SALARIES	\$381,731	\$275,342	\$275,342	\$275,342	\$275,342
TOTAL, OF	BJECT OF EXPENSE	\$493,065	\$348,094	\$348,094	\$348,094	\$348,094
Method of F	inancing:					
1 G	General Revenue Fund	\$493,065	\$348,094	\$348,094	\$348,094	\$348,094
SUBTOTAL	L, MOF (GENERAL REVENUE FUNDS)	\$493,065	\$348,094	\$348,094	\$348,094	\$348,094
TOTAL, ME	ETHOD OF FINANCE (INCLUDING RIDERS)				\$348,094	\$348,094
			22.42.22.4			
TOTAL, ME	ETHOD OF FINANCE (EXCLUDING RIDERS)	\$493,065	\$348,094	\$348,094	\$348,094	\$348,094
FULL TIME	E EQUIVALENT POSITIONS:	6.3	4.1	4.1	4.1	4.1
	-					

### STRATEGY DESCRIPTION AND JUSTIFICATION:

The Longview University Center (LUC) serves a population of students in East Texas that do not have access to the Tyler campus because of family responsibilities, distance, and/or jobs. The campus has become an integral part of the economic development of the region. Leaders of the LUC work closely with business and industry in the Longview area to provide the educational opportunities their employees need.

88th Regular Session, Agency Submission, Version 1 Automated Budget and Evaluation System of Texas (ABEST)

750 The University of Texas at Tyler

GOAL: 3 Provide Non-formula Support

OBJECTIVE: 1 INSTRUCTIONAL SUPPORT

DESCRIPTION

Service Categories:

Income: A.2

Age: B.3

STRATEGY: 2 Longview Campus

CODE

Exp 2021

Est 2022

**Bud 2023** 

Service: 19

BL 2024

BL 2025

### EXTERNAL/INTERNAL FACTORS IMPACTING STRATEGY:

Additional information for this strategy is available in Schedule 9, Special Item Information.

STRATEGY BIENNIA Base Spending (Est 2022 + Bud 2023)	LL TOTAL - ALL FUNDS  Baseline Request (BL 2024 + BL 2025)	BIENNIAL CHANGE	-	NATION OF BIENNIAL CHANGE  Explanation(s) of Amount (must specify MOFs and FTEs)
\$696,188	\$696,188	\$0	\$0	The Longview University Center (LUC) has become an integral part of the economic development of the East Texas region outside of Tyler by working closely with business & industry in the Longview area.
		_	\$0	Total of Explanation of Biennial Change

Age: B.3

\$3,252,842

54.1

## 3.A. Strategy Request

88th Regular Session, Agency Submission, Version 1 Automated Budget and Evaluation System of Texas (ABEST)

#### 750 The University of Texas at Tyler

Service: 19

\$3,252,842

54.1

54.1

Income: A.2

\$3,252,842

54.1

OBJECTIVE:	4	INSTITUTIONAL SUPPORT	Service Categor	ries:

CODE DESCRIPTION Exp 2021 Est 2022 **Bud 2023 BL 2024** BL 2025 **Objects of Expense:** \$2,541,283 \$2,541,283 \$2,464,274 1001 SALARIES AND WAGES \$2,464,274 \$2,464,274 1002 OTHER PERSONNEL COSTS \$711,559 \$711,559 \$788,568 \$788,568 \$788,568 \$3,252,842 TOTAL, OBJECT OF EXPENSE \$3,252,842 \$3,252,842 \$3,252,842 \$3,252,842 **Method of Financing:** 1 General Revenue Fund \$3,252,842 \$3,252,842 \$3,252,842 \$3,252,842 \$3,252,842 \$3,252,842 SUBTOTAL, MOF (GENERAL REVENUE FUNDS) \$3,252,842 \$3,252,842 \$3,252,842 \$3,252,842 \$3,252,842 \$3,252,842 TOTAL, METHOD OF FINANCE (INCLUDING RIDERS) \$3,252,842

\$3,252,842

54.1

#### STRATEGY DESCRIPTION AND JUSTIFICATION:

**FULL TIME EQUIVALENT POSITIONS:** 

TOTAL, METHOD OF FINANCE (EXCLUDING RIDERS)

3 Provide Non-formula Support

1 Institutional Enhancement

GOAL:

STRATEGY:

Institutional funding was appropriated by the 78th through 84th Legislatures to continue to provide tuition scholarships for students and to enhance university academic programs, administration, and information technology.

88th Regular Session, Agency Submission, Version 1 Automated Budget and Evaluation System of Texas (ABEST)

750 The University of Texas at Tyler

GOAL: 3 Provide Non-formula Support

4 INSTITUTIONAL SUPPORT OBJECTIVE:

Service Categories:

Income: A.2

Age: B.3

DESCRIPTION

STRATEGY:

CODE

Exp 2021

Est 2022

**Bud 2023** 

Service: 19

BL 2024

BL 2025

### EXTERNAL/INTERNAL FACTORS IMPACTING STRATEGY:

1 Institutional Enhancement

Additional information for this strategy is available in Schedule 9, Special Item Information.

STRATEGY BIENNIA Base Spending (Est 2022 + Bud 2023)	L TOTAL - ALL FUNDS  Baseline Request (BL 2024 + BL 2025)	BIENNIAL CHANGE		NATION OF BIENNIAL CHANGE  Explanation(s) of Amount (must specify MOFs and FTEs)
\$6,505,684	\$6,505,684	\$0	\$0	Institutional funding was appropriated to provide continued tuition scholarships for students and to enhance university academic programs, administration, and information technology.
		_	\$0	Total of Explanation of Biennial Change

88th Regular Session, Agency Submission, Version 1 Automated Budget and Evaluation System of Texas (ABEST)

# 750 The University of Texas at Tyler

GOAL: 3 Provide Non-formula Support

STRATEGY:

OBJECTIVE: 4 INSTITUTIONAL SUPPORT

2 Palestine Campus Public Safety Improvements

Service Categories:

Service: 10

Income: A.2

Age: B.3

CODE DESCRIPTION	Exp 2021	Est 2022	Bud 2023	BL 2024	BL 2025
Objects of Expense:					
2009 OTHER OPERATING EXPENSE	\$0	\$200,000	\$0	\$0	\$0
TOTAL, OBJECT OF EXPENSE	\$0	\$200,000	\$0	\$0	\$0
Method of Financing:					
1 General Revenue Fund	\$0	\$200,000	\$0	\$0	\$0
SUBTOTAL, MOF (GENERAL REVENUE FUNDS)	\$0	\$200,000	\$0	\$0	\$0
TOTAL, METHOD OF FINANCE (INCLUDING RIDERS)				\$0	\$0
TOTAL, METHOD OF FINANCE (EXCLUDING RIDERS)	\$0	\$200,000	\$0	<b>\$0</b>	<b>\$0</b>

FULL TIME EQUIVALENT POSITIONS:

STRATEGY DESCRIPTION AND JUSTIFICATION:

EXTERNAL/INTERNAL FACTORS IMPACTING STRATEGY:

88th Regular Session, Agency Submission, Version 1 Automated Budget and Evaluation System of Texas (ABEST)

750 The University of Texas at Tyler

GOAL: 3 Provide Non-formula Support

DESCRIPTION

CODE

OBJECTIVE: 4 INSTITUTIONAL SUPPORT

Service Categories:

Income: A.2

Age: B.3

STRATEGY: 2 Palestine Campus Public Safety Improvements

Exp 2021

Est 2022

**Bud 2023** 

Service: 10

BL 2024

BL 2025

	L TOTAL - ALL FUNDS  Baseline Request (BL 2024 + BL 2025)	BIENNIAL CHANGE		ATION OF BIENNIAL CHANGE Explanation(s) of Amount (must specify MOFs and FTEs)
\$200,000	\$0	\$(200,000)	\$(200,000)	Institutional Support for Palestine Campus Public Safety Improvements was approved for FY 2022 only.
		-	\$(200,000)	Total of Explanation of Biennial Change

# 88th Regular Session, Agency Submission, Version 1 Automated Budget and Evaluation System of Texas (ABEST)

# 750 The University of Texas at Tyler

GOAL: 3 Provide Non-formula Support

OBJECTIVE: 5 Exceptional Item Request

STRATEGY DESCRIPTION AND JUSTIFICATION:

STRATEGY:

1 Exceptional Item Request

Service Categories:

Service: 19

Income: A.2

Age: B.3

\$0
\$0
\$0
\$0
\$0
\$0
\$0
\$0
\$0
0.0

88th Regular Session, Agency Submission, Version 1 Automated Budget and Evaluation System of Texas (ABEST)

	750 The University of Texas at Tyler									
GOAL:	3	Provide Non-formula Support								
OBJECTIVE:	5	Exceptional Item Request				Service Categori	es:			
STRATEGY:	1	Exceptional Item Request				Service: 19	Income: A.2	Age: B.3		
CODE	DESC	RIPTION		Exp 2021	Est 2022	Bud 2023	BL 2024	BL 2025		
EXTERNAL/INTERNAL FACTORS IMPACTING STRATEGY:										
EXPLANATIO	N OF B	ENNIAL CHANGE (includes R	ider amounts):							
Base Spen		RATEGY BIENNIAL TOTAL t 2022 + Bud 2023) Baseline R	ALL FUNDS Lequest (BL 2024 + BL 2025	BIENNIAL CHANGE	EXPLAN \$ Amount	NATION OF BIENNI Explanation(s) of A	AL CHANGE mount (must specify M	OFs and FTEs)		
		\$0	\$0	\$0						
				-	\$0	Total of Explanat	ion of Biennial Chang	e		

# 88th Regular Session, Agency Submission, Version 1 Automated Budget and Evaluation System of Texas (ABEST)

# 750 The University of Texas at Tyler

GOAL: 6 Research Funds

OBJECTIVE: 1 Comprehensive Research Fund

STRATEGY: 1 Comprehensive Research Fund

STRATEGY DESCRIPTION AND JUSTIFICATION:

Service Categories:

Service: 21

Income: A.2

Age: B.3

CODE DESCRIPTION	Exp 2021	Est 2022	Bud 2023	BL 2024	BL 2025
Objects of Expense:					
1001 SALARIES AND WAGES	\$3,941	\$7,433	\$7,433	\$0	\$0
1002 OTHER PERSONNEL COSTS	\$1,103	\$2,081	\$2,379	\$0	\$0
2009 OTHER OPERATING EXPENSE	\$95,055	\$98,041	\$97,743	\$0	\$0
TOTAL, OBJECT OF EXPENSE	\$100,099	\$107,555	\$107,555	\$0	\$0
Method of Financing:					
1 General Revenue Fund	\$100,099	\$107,555	\$107,555	\$0	\$0
SUBTOTAL, MOF (GENERAL REVENUE FUNDS)	\$100,099	\$107,555	\$107,555	<b>\$0</b>	\$0
TOTAL, METHOD OF FINANCE (INCLUDING RIDERS)				\$0	\$0
TOTAL, METHOD OF FINANCE (EXCLUDING RIDERS)	\$100,099	\$107,555	\$107,555	\$0	\$0
FULL TIME EQUIVALENT POSITIONS:	0.1	0.1	0.1	0.0	0.0

88th Regular Session, Agency Submission, Version 1 Automated Budget and Evaluation System of Texas (ABEST)

### 750 The University of Texas at Tyler

GOAL: 6 Research Funds

OBJECTIVE: 1 Comprehensive Research Fund Service Categories:

STRATEGY: 1 Comprehensive Research Fund Service: 21 Income: A.2 Age: B.3

CODE DESCRIPTION Exp 2021 Est 2022 Bud 2023 BL 2024 BL 2025

The Texas Comprehensive Research Fund provides funding to promote increased research capacity at eligible general academic teaching institutions including those other than The University of Texas at Austin, Texas A&M University or any institution designated as an emerging research university under the Higher Education Coordinating Board's (THECB) accountability system.

Funding is to be expended for the support and maintenance of educational and general activities, including research and student services that promote increased research capacity.

A legislatively determined amount of funding is allocated based on the average amount of restricted research funds expended by each institution per year for the three preceding state fiscal years as reported to THECB.

#### EXTERNAL/INTERNAL FACTORS IMPACTING STRATEGY:

STRATEGY BIENNIAL Base Spending (Est 2022 + Bud 2023)	TOTAL - ALL FUNDS Baseline Request (BL 2024 + BL 2025)	BIENNIAL CHANGE		ATION OF BIENNIAL CHANGE Explanation(s) of Amount (must specify MOFs and FTEs)
\$215,110	\$0	\$(215,110)	\$(215,110)	The Research Funds are distributed among eligible institutions based on the average amount of restricted research funds expended by each institution per year for the three preceding fiscal years.
		_	\$(215,110)	Total of Explanation of Biennial Change

88th Regular Session, Agency Submission, Version 1 Automated Budget and Evaluation System of Texas (ABEST)

SUMMARY TOTALS:						
OBJECTS OF EXPENSE:	\$44,787,511	\$48,161,500	\$53,506,954	\$20,627,997	\$20,799,562	
METHODS OF FINANCE (INCLUDING RIDERS):				\$20,627,997	\$20,799,562	
METHODS OF FINANCE (EXCLUDING RIDERS):	\$44,787,511	\$48,161,500	\$53,506,954	\$20,627,997	\$20,799,562	
FULL TIME EQUIVALENT POSITIONS:	389.2	442.5	511.9	511.9	511.9	

# 3.B. Rider Revisions and Additions Request

Agency Code:	Agency Name:	Agency Name: Pr			Date:	Request Level:
750	University of	Texas - Tyler	UT Tyler		August 2022	Baseline
Current Rider Number	Page Number in 2022–23 GAA		Pro	pposed Rider Langua	age	

4 III-95

4. Palestine Campus Public Safety Improvements. Included in amounts appropriated above in Strategy C.2.2., Palestine Campus Public Safety Improvements is \$200,000 in General Revenue in fiscal year 2022 to be used during the 2022-2023 biennium for planning and construction of roads and additional vehicular entrances and exits to campus to address public safety issues. This appropriation is contingent on approval by a two thirds majority in each chamber of the legislature. In accordance with Article 7, Section 18(i), Texas Constitution, the legislature finds that there is a demonstrated need for additional entrance and exit points and necessary roads at the University of Texas at Tyler, Palestine Campus, and that such appropriation may be used for such improvements,

UT Tyler requests deletion of this rider that is associated with one-time 2022-2023 funding.

88th Regular Session, Agency Submission, Version 1 Automated Budget and Evaluation System of Texas (ABEST) DATE: 10/18/2022 TIME: 2:44:32PM

Agency code:	750	Agency name:	The University of Texas at Tyler
--------------	-----	--------------	----------------------------------

CODE DESC	CRIPTION	Excp 2024	Excp 2025
	Item Name: Fisch College of Pharmacy Formula Funding Bridge		
	Item Priority: 1		
	IT Component: No		
	Anticipated Out-year Costs: Yes		
	Involve Contracts > \$50,000: No		
Include	s Funding for the Following Strategy or Strategies: 03-05-01 Exceptional Item Request		
BJECTS OF EX	PENSE:		
1001	SALARIES AND WAGES	347,613	347,613
1002	OTHER PERSONNEL COSTS	272,168	272,168
1005	FACULTY SALARIES	623,154	623,154
2009	OTHER OPERATING EXPENSE	357,065	357,065
Te	OTAL, OBJECT OF EXPENSE	\$1,600,000	\$1,600,000
IETHOD OF FI	NANCING:		
1	General Revenue Fund	1,600,000	1,600,000
Te	OTAL, METHOD OF FINANCING	\$1,600,000	\$1,600,000
ULL-TIME EQI	JIVALENT POSITIONS (FTE):	15.00	15.00

#### **DESCRIPTION / JUSTIFICATION:**

The UT Tyler Fisch College of Pharmacy (FCOP) was established in 2015 under the premise that it would operate on a private model, without the use of state funding. UT Tyler intends to seek a change in statute allowing the college to receive formula funding in future biennia and is requesting an exceptional item in an equivalent amount to the amount of formula funding that would have been received in FY 2024-25 had the college been eligible. Receipt of formula funding for the PharmD program will allow the FCOP to charge an in-state tuition of about \$18,000 per year (similar to UTEP), thereby increasing competitiveness among public institutions in Texas, and enabling the school to recruit top-caliber students.

One of the great successes of the FCOP program has been its partnership with community clinics, hospitals, and pharmacies throughout East Texas for clinical training of FCOP students, many of whom decide to stay in the region after they graduate. However, high cost of tuition has proved to be a limiting factor for otherwise highly qualified students in the region who wish to enroll in the program.

Currently, FCOP is the only pharmacy program at a Texas public institution that does not receive state funding. At \$35,000, the tuition for the FCOP PharmD program is the second highest in Texas, just behind Incarnate World (\$40,000). Tuition for other pharmacy programs in the state vary between \$16,293 and \$25,834 with an average tuition at public institutions of \$21,942. Last year, in recognition of the 4-year decline in applications to pharmacy programs nationally, UT Tyler reduced its tuition to approximately \$25,000 through the infusion of time-limited philanthropic funds. Yet, the reduced tuition remains high among all Texas public schools. As a result, FCOP continues to see a decline in applications and enrolled students. The most commonly stated reason applicants cite for not attending our FCOP is the cost of tuition.

88th Regular Session, Agency Submission, Version 1 Automated Budget and Evaluation System of Texas (ABEST)

DATE: 10/18/2022 TIME:

2:44:32PM

Agency code: **750** Agency name: The University of Texas at Tyler

Excp 2024 DESCRIPTION CODE Excp 2025

#### **EXTERNAL/INTERNAL FACTORS:**

Additional information for this strategy is available in Schedule 9, Nonformula Support Item Information

PCLS TRACKING KEY:

## **DESCRIPTION OF ANTICIPATED OUT-YEAR COSTS:**

Anticipated annual out-year costs to sustain the FCOP program are dependent on the availability of State funding for the UT Tyler PhamD program. If the PharmD program is approved for State funding, the anticipated out-year costs will be reduced (2026-2027) and eliminated (2028).

### ESTIMATED ANTICIPATED OUT-YEAR COSTS FOR ITEM:

2026	2027	2028
\$1,600,000	\$1,600,000	\$1,600,000

88th Regular Session, Agency Submission, Version 1 Automated Budget and Evaluation System of Texas (ABEST) DATE: 10/18/2022 TIME:

2:44:32PM

Agency code:	750	Agency name:	The University of Texas at Tyler
e ,		e ,	·

CODE DESC	CRIPTION	Excp 2024	Excp 2025
	Item Name: School of Nursing Critical Care Nurse Training Pathway		
	Item Priority: 2		
	IT Component: No		
	Anticipated Out-year Costs: Yes		
	Involve Contracts > \$50,000: No		
Include	s Funding for the Following Strategy or Strategies: 03-05-01 Exceptional Item Request		
BJECTS OF EX	DENICE.		
1001	SALARIES AND WAGES	470,085	642,367
1002	OTHER PERSONNEL COSTS	526,763	611,000
1005	FACULTY SALARIES	1,270,669	928,777
2009	OTHER OPERATING EXPENSE	2,732,483	317,856
TO	OTAL, OBJECT OF EXPENSE	\$5,000,000	\$2,500,000
ETHOD OF FIN	NANCING:		
1	General Revenue Fund	5,000,000	2,500,000
	OTAL, METHOD OF FINANCING	\$5,000,000	\$2,500,000

#### **DESCRIPTION / JUSTIFICATION:**

**FULL-TIME EQUIVALENT POSITIONS (FTE):** 

The University of Texas at Tyler requests a non-formula support item in the amount of \$7,500,000 to add new critical care nursing workforce training programs to meet regional and statewide needs. This item specifically funds the development of an adult gerontology nurse practitioner (ACNP) program, a certified registered nurse anesthetist (CRNA) program, and a critical care training track for nurses at both the BSN and MSN levels. All East Texas counties are designated as Health Professional Shortage Areas. DSHS data shows the demand will outpace supply over the next decade of CRNAs and some types of Nurse Practitioners. The critical care training track for BSN and MSN students would address the 13% vacancy in critical care nurses since 2012.

Health systems struggle to recruit and retain sufficient workforce to meet their needs. One reason for the workforce shortage is that current models typically take several years to fully train a nurse to be ready for critical care settings. This program would shorten the time from training to bedside by adding training tracks for BSN and MSN students in critical care nursing. The training track would provide additional didactic and clinical rotations in fields such as emergency departments, operating rooms, trauma centers, intensive care units, and flight nursing. This appropriation covers expenses related to faculty and staff recruiting, accreditation activities, purchase of equipment and supplies.

#### **EXTERNAL/INTERNAL FACTORS:**

Additional information for this strategy is available in Schedule 9, Nonformula Support Item Information.

#### PCLS TRACKING KEY:

24.50

12.00

88th Regular Session, Agency Submission, Version 1 Automated Budget and Evaluation System of Texas (ABEST) DATE: 10/18/2022

TIME:

2:44:32PM

Agency code:

**750** 

Agency name: The University of Texas at Tyler

DESCRIPTION Excp 2024 Excp 2025 **CODE** 

# **DESCRIPTION OF ANTICIPATED OUT-YEAR COSTS:**

Out-year costs are required to sustain the School of Nursing Critical Care Pathway.

# ESTIMATED ANTICIPATED OUT-YEAR COSTS FOR ITEM:

2026	2027	2028
\$2,986,000	\$2,975,000	\$3,015,000

### 4.B. Exceptional Items Strategy Allocation Schedule

88th Regular Session, Agency Submission, Version 1

Automated Budget and Evaluation System of Texas (ABEST)

Agency code: **750** Agency name: The University of Texas at Tyler Code Description Excp 2024 Excp 2025 **Item Name:** Fisch College of Pharmacy Formula Funding Bridge Allocation to Strategy: 3-5-1 **Exceptional Item Request OBJECTS OF EXPENSE:** 347,613 347,613 1001 SALARIES AND WAGES 1002 OTHER PERSONNEL COSTS 272,168 272,168 623,154 1005 **FACULTY SALARIES** 623,154 2009 OTHER OPERATING EXPENSE 357,065 357,065 TOTAL, OBJECT OF EXPENSE \$1,600,000 \$1,600,000 **METHOD OF FINANCING:** 1 General Revenue Fund 1,600,000 1,600,000 TOTAL, METHOD OF FINANCING \$1,600,000 \$1,600,000 15.0 15.0 **FULL-TIME EQUIVALENT POSITIONS (FTE):** 

DATE: 10/18/2022

TIME: 2:44:32PM

### 4.B. Exceptional Items Strategy Allocation Schedule

88th Regular Session, Agency Submission, Version 1 Automated Budget and Evaluation System of Texas (ABEST) DATE: **10/18/2022**TIME: **2:44:32PM** 

24.5

Agency code: **750** Agency name: The University of Texas at Tyler Code Description Excp 2024 Excp 2025 **Item Name:** School of Nursing Critical Care Nurse Training Pathway Allocation to Strategy: 3-5-1 **Exceptional Item Request OBJECTS OF EXPENSE:** 470,085 642,367 1001 SALARIES AND WAGES 1002 OTHER PERSONNEL COSTS 526,763 611,000 928,777 1005 **FACULTY SALARIES** 1,270,669 2009 OTHER OPERATING EXPENSE 2,732,483 317,856 TOTAL, OBJECT OF EXPENSE \$5,000,000 \$2,500,000 **METHOD OF FINANCING:** 1 General Revenue Fund 5,000,000 2,500,000 TOTAL, METHOD OF FINANCING \$5,000,000 \$2,500,000

4.B. Page 2 of 2

12.0

**FULL-TIME EQUIVALENT POSITIONS (FTE):** 

# 4.C. Exceptional Items Strategy Request

88th Regular Session, Agency Submission, Version 1 Automated Budget and Evaluation System of Texas (ABEST) DATE: TIME:

27.0

10/18/2022 2:44:32PM

39.5

Agency Code:	750	Agency name:	The University of Texas at Tyler		
GOAL:	3 Provide Non-formula Support				
OBJECTIVE:	5 Exceptional Item Request			Service Categories:	
STRATEGY:	1 Exceptional Item Request			Service: 19 Income: A.2	Age: B.3
CODE DESCRI	PTION			Ехср 2024	Excp 2025
OBJECTS OF EX	XPENSE:				
1001 SALAI	RIES AND WAGES			817,698	989,980
	R PERSONNEL COSTS			798,931	883,168
1005 FACUI	CTY SALARIES			1,893,823	1,551,931
2009 OTHE	R OPERATING EXPENSE			3,089,548	674,921
Total, 0	Objects of Expense			\$6,600,000	\$4,100,000
METHOD OF FI	NANCING:				
1 Genera	l Revenue Fund			6,600,000	4,100,000
Total, I	Method of Finance			\$6,600,000	\$4,100,000

## **EXCEPTIONAL ITEM(S) INCLUDED IN STRATEGY:**

Fisch College of Pharmacy Formula Funding Bridge

**FULL-TIME EQUIVALENT POSITIONS (FTE):** 

School of Nursing Critical Care Nurse Training Pathway

### 6.A. Historically Underutilized Business Supporting Schedule

88th Regular Session, Agency Submission, Version 1 Automated Budget and Evaluation System of Texas (ABEST) Date:

Time:

10/18/2022

T-4-1

2:44:32PM

Agency Code: 750 Agency: The University of Texas at Tyler

#### COMPARISON TO STATEWIDE HUB PROCUREMENT GOALS

Total

#### A. Fiscal Year - HUB Expenditure Information

						Totai					iotai
Statewide	Procurement		HUB Ex	xpenditures	s FY 2020	Expenditures	3	HUB Ex	penditures F	Y 2021	Expenditures
<b>HUB</b> Goals	Category	% Goal	% Actual	Diff	Actual \$	FY 2020	% Goal	% Actual	Diff	Actual \$	FY 2021
11.2%	Heavy Construction	0.0 %	0.0%	0.0%	\$0	\$0	0.0 %	0.0%	0.0%	\$0	\$0
21.1%	<b>Building Construction</b>	14.1 %	17.1%	3.0%	\$58,699	\$342,728	14.1 %	19.2%	5.1%	\$124,922	\$652,318
32.9%	Special Trade	21.7 %	71.3%	49.6%	\$3,418,777	\$4,791,602	21.7 %	2.7%	-19.0%	\$93,724	\$3,451,054
23.7%	Professional Services	9.8 %	0.2%	-9.6%	\$2,159	\$1,255,632	9.8 %	0.1%	-9.7%	\$1,704	\$1,179,754
26.0%	Other Services	11.4 %	8.9%	-2.6%	\$1,331,859	\$15,013,114	11.4 %	9.1%	-2.4%	\$1,095,037	\$12,063,282
21.1%	Commodities	15.8 %	9.8%	-6.1%	\$973,556	\$9,952,286	15.8 %	7.0%	-8.9%	\$676,861	\$9,713,418
	<b>Total Expenditures</b>		18.4%		\$5,785,050	\$31,355,362		7.4%		\$1,992,248	\$27,059,826

#### B. Assessment of Attainment of HUB Procurement Goals

### **Attainment:**

The University of Texas at Tyler attained or exceeded two of the six applicable statewide HUB procurement goals in FY2020. UT Tyler attained or exceeded one of the six applicable statewide procurement goals for FY2021.

### Applicability:

The "Heavy Construction" category is not applicable since the agency did not have any strategies or programs related to Heavy Construction.

#### **Factors Affecting Attainment:**

The lack of construction projects, at least partly due to COVID, resulted in in fewer HUB prime and subcontracting opportunities in Building Construction and Special Trade. Also, three longstanding HUB suppliers in construction trades became ineligible to be counted as certified HUBs (due to buyouts by non-HUBs and relocation of Business) between FY2020 and FY2021, which contributed significantly to the change attainment percentages for Special Trade. The limited number of certified HUB options in local highway district for architectural and engineering services and use of statewide contracts for financial and accounting services affected attainment. A significant portion of expenditures with Other Services is for purchasing highly specialized enterprise software such as PeopleSoft and for services related to the rolling owner insurance program (ROCIP) where there is very little if any subcontracting opportunities. Due to COVID pandemic, much of university classes and campus operations were moved to virtual and online resulting in fewer Commodities being purchased and more limited choices.

#### C. Good-Faith Efforts to Increase HUB Participation

#### Outreach Efforts and Mentor-Protégé Programs:

Over the course of the 2020-21 biennium, outreach efforts included: Three (3) Annual Meetings/Settings; Two (2) Advocacy Group Meetings; Seven (7) Other events

#### 6.A. Historically Underutilized Business Supporting Schedule

88th Regular Session, Agency Submission, Version 1 Automated Budget and Evaluation System of Texas (ABEST)

Agency Code: 750 Agency: The University of Texas at Tyler

such as trainings and meet & greets. There was one (1) ongoing active Mentor-Protégé program participant.

#### **HUB Program Staffing:**

There are four (4) FTE positions responsible for various activities that impact HUB participation. These positions and activities include: Manager, Procurement and Property Services/HUB Coordinator plans, coordinates, and supervises the activities of the HUB Program including the alignment of HUB goals with procurement strategies, promoting awareness of the program in the community, as well as reviewing and evaluating HUB Subcontracting Plans. Senior Procurement Specialist reviews formal solicitations to verify HUB requirements are included and being met. Procurement Reporting Analyst follows HUB program guidelines to submit required reports including semi-annual, annual, progress and other reports, as needed. Procurement Specialist II, along with previously mentioned positions, assists UTT departments with guidance and answering questions aimed at increasing HUB participation across campus.

#### **Current and Future Good-Faith Efforts:**

HUB Coordinator met and distributed information to HUB suppliers concerning bid opportunities. HUB Coordinator attended supplier fairs, such as the Tyler Metropolitan Chamber of Commerce Small Business Expo and Vendor Fair and TOAL Region of NAEP 2021 Annual Meeting and Expo in College Station. UT Tyler significantly increased participation in the annual "Doing Business Texas Style" HUB bid fair. HUB Coordinator attended Houston Minority Supplier Development Council and Spot Bid Fair. HUB Team attended virtual UT System Supply Chain Alliance Power of Collaboration Conference. HUB Coordinator conducted outreach and attended events sponsored by the Tyler Metropolitan Chamber of Commerce and Hispanic Business Alliance. HUB Team conducts monthly procurement forums to educate agency staff on HUB program as well as inviting HUB vendors to attend the forums when possible. In addition to ongoing efforts, UT Tyler has implemented an initiative that added a HUB reseller for IT purchases to agency's online shopping portal in FY2022.

6.A. Page 2 of 2

Date:

Time:

10/18/2022

2:44:32PM

# The University of Texas at Tyler (750) Estimated Funds Outside the Institution's Bill Pattern 2022-23 and 2024-25 Biennial

		2022-23 Bie	Biennium 2024-25 Biennium					m			
	FY 2022	FY 2023		Biennium	Percent		FY 2024	FY 2025		Biennium	Percent
	Revenue	Revenue		<u>Total</u>	of Total		Revenue	Revenue		<u>Total</u>	of Total
APPROPRIATED SOURCES INSIDE THE BILL PATTERN											
State Appropriations (excluding HEGI & State Paid Fringes)	\$ 27,689,159	27,487,879	\$	55,177,038			28,312,515	29,161,890	\$	57,474,405	
Tuition and Fees (net of Discounts and Allowances)	8,395,383	12,764,294		21,159,677			13,530,152	14,747,866		28,278,018	
Endowment and Interest Income	71,436	100,000		171,436			103,000	106,090		209,090	
Sales and Services of Educational Activities (net)	-	-		-			-	-		-	
Sales and Services of Hospitals (net)	-	-		-			-	-		-	
Other Income	 	 		<u> </u>						<u> </u>	
Total	 36,155,978	 40,352,173		76,508,151	23.0%		41,945,667	 44,015,846		85,961,513	25.3%
APPROPRIATED SOURCES OUTSIDE THE BILL PATTERN											
State Appropriations (HEGI & State Paid Fringes)	\$ 6,949,289	\$ 6,949,284	\$	13,898,573		\$	7,157,763	\$ 7,372,496		14,530,259	
Higher Education Assistance Funds	-	-		-			-	-		-	
Available University Fund	-	-		-			-	-		-	
State Grants and Contracts	4,160,019	4,345,018		8,505,037			4,345,018	4,345,018		8,690,036	
Total	11,109,308	11,294,302		22,403,610	6.7%		11,502,781	11,717,514		23,220,295	6.8%
NON-APPROPRIATED SOURCES											
Tuition and Fees (net of Discounts and Allowances)	50,825,026	47,543,240		98,368,266			48,969,537	50,438,623		99,408,160	
Federal Grants and Contracts (*)	26,286,208	26,112,813		52,399,021			26,112,813	26,112,813		52,225,626	
State Grants and Contracts	13,967,217	8,849,870		22,817,087			9,115,366	9,388,827		18,504,193	
Local Government Grants and Contracts	-	-		, , -			-	-		-	
Private Gifts and Grants	1,690,448	2,579,327		4,269,775			2,656,707	2,736,408		5,393,115	
Endowment and Interest Income	7,076,837	8,299,665		15,376,502			8,548,655	8,805,115		17,353,770	
Sales and Services of Educational Activities (net)	11,415,878	5,814,379		17,230,257			5,988,810	6,168,474		12,157,284	
Sales and Services of Hospitals (net)	-	-		-			-	-		-	
Professional Fees (net)	-	-		-			-	-		-	
Auxiliary Enterprises (net)	10,573,550	10,822,501		21,396,051			11,147,176	11,481,591		22,628,767	
Other Income	601,494	1,444,308		2,045,802			1,444,308	1,444,308		2,888,616	
Total	 122,436,658	111,466,103		233,902,761	70.3%		113,983,372	116,576,159		230,559,531	67.9%
TOTAL SOURCES	\$ 169,701,944	\$ 163,112,578	\$	332,814,522	100.0%	\$	167,431,820	\$ 172,309,519	\$	339,741,339	100.0%

# Schedule 1A: Other Educational and General Income

88th Regular Session, Agency Submission, Version 1 Automated Budget and Evaluation System of Texas (ABEST)

	750 The University	of Texas at Tyler			
	Act 2021	Act 2022	<b>Bud 2023</b>	Est 2024	Est 2025
Gross Tuition					
Gross Resident Tuition	10,674,286	10,354,159	10,920,886	11,288,450	12,255,450
Gross Non-Resident Tuition	5,309,168	5,472,503	5,789,636	6,284,218	6,861,756
Gross Tuition	15,983,454	15,826,662	16,710,522	17,572,668	19,117,206
Less: Resident Waivers and Exemptions (excludes Hazlewood)	(342,956)	(396,566)	(442,947)	(465,800)	(506,741)
Less: Non-Resident Waivers and Exemptions	(3,042,502)	(3,618,189)	(3,207,081)	(3,372,544)	(3,668,972)
Less: Hazlewood Exemptions	(289,511)	(280,829)	(296,200)	(311,482)	(338,860)
Less: Board Authorized Tuition Increases (TX. Educ. Code Ann. Sec. 54.008)	0	0	0	0	0
Less: Tuition increases charged to doctoral students with hours in excess of 100 (TX. Educ. Code Ann. Sec. 54.012)	0	0	0	0	0
Less: Tuition increases charged to undergraduate students with excessive hours above degree requirements. (TX. Educ. Code Ann. Sec. 61.0595)	0	0	0	0	0
Less: Tuition rebates for certain undergraduates (TX. Educ. Code Ann. Sec. 54.0065)	0	0	0	0	0
Plus: Tuition waived for Students 55 Years or Older (TX. Educ. Code Ann. Sec. 54.013)	0	0	0	0	0
Less: Tuition for repeated or excessive hours (TX. Educ. Code Ann. Sec. 54.014)	(199,344)	(92,974)	(92,974)	(92,974)	(92,974)
Plus: Tuition waived for Texas Grant Recipients (TX. Educ. Code Ann. Sec. 56.307)	0	0	0	0	0
Subtotal	12,109,141	11,438,104	12,671,320	13,329,868	14,509,659
Less: Transfer of funds for Texas Public Education Grants Program (Tex. Educ. Code Ann. Sec. 56c) and for Emergency Loans (Tex. Educ. Code Ann. Sec. 56d)	(1,627,361)	(1,497,772)	(1,497,772)	(1,575,047)	(1,713,485)
Less: Transfer of Funds (2%) for Physician/Dental Loans (Medical Schools)	0	0	0	0	0
Less: Statutory Tuition (Tx. Educ. Code Ann. Sec. 54.051) Set Aside for Doctoral Incentive Loan Repayment Program (Tx. Educ. Code Ann. Sec. 56.095) Less: Other Authorized Deduction	0	0	0	0	0
Net Tuition	10,481,780	9,940,332	11,173,548	11,754,821	12,796,174
Student Teaching Fees	0	0	0	0	68
Student Teaching Lees	Daga 1		v	v	68

# Schedule 1A: Other Educational and General Income

88th Regular Session, Agency Submission, Version 1 Automated Budget and Evaluation System of Texas (ABEST)

	750 The University	of Texas at Tyler	750 The University of Texas at Tyler								
	Act 2021	Act 2022	Bud 2023	Est 2024	Est 2025						
Special Course Fees	0	0	0	0	0						
Laboratory Fees	0	0	0	0	0						
Subtotal, Tuition and Fees (Formula Amounts for Health-Related Institutions)	10,481,780	9,940,332	11,173,548	11,754,821	12,796,174						
OTHER INCOME											
Interest on General Funds:											
Local Funds in State Treasury	61,274	105,979	100,000	103,000	106,090						
Funds in Local Depositories, e.g., local amounts	0	0	0	0	0						
Other Income (Itemize)											
Subtotal, Other Income	61,274	105,979	100,000	103,000	106,090						
Subtotal, Other Educational and General Income	10,543,054	10,046,311	11,273,548	11,857,821	12,902,264						
Less: O.A.S.I. Applicable to Educational and General Local Funds Payrolls	(512,446)	(509,525)	(575,480)	(592,745)	(610,527)						
Less: Teachers Retirement System and ORP Proportionality for Educational and General Funds	(506,666)	(524,445)	(503,906)	(528,419)	(544,272)						
Less: Staff Group Insurance Premiums	(1,244,714)	(1,299,657)	(1,413,153)	(1,497,942)	(1,587,819)						
Total, Other Educational and General Income (Formula Amounts for General Academic Institutions)	8,279,228	7,712,684	8,781,009	9,238,715	10,159,646						
Reconciliation to Summary of Request for FY 2019-2021:											
Plus: Transfer of Funds for Texas Public Education Grants Program and Physician Loans	1,627,361	1,497,772	1,497,772	1,575,047	1,713,485						
Plus: Transfer of Funds 2% for Physician/Dental Loans (Medical Schools)	0	0	0	0	0						
Plus: Transfer of Funds for Cancellation of Student Loans of Physicians	0	0	0	0	0						
Plus: Organized Activities	0	0	0	0	0						
Plus: Staff Group Insurance Premiums	1,244,714	1,299,657	1,413,153	1,497,942	1,587,819						
Plus: Board-authorized Tuition Income	0	0	0	0	0						
Plus: Tuition Increases Charged to Doctoral Students with Hours in Excess of 100	0	0	0	0	0						
Plus: Tuition Increases Charged to Undergraduate Students with Excessive Hours above Degree Requirements	0	0	0	0	0						

# Schedule 1A: Other Educational and General Income

88th Regular Session, Agency Submission, Version 1 Automated Budget and Evaluation System of Texas (ABEST)

	750 The University	of Texas at Tyler			
	Act 2021	Act 2022	<b>Bud 2023</b>	Est 2024	Est 2025
Plus: Tuition rebates for certain undergraduates (TX Educ.Code Ann. Sec. 54.0065)	0	0	0	0	0
Plus: Tuition for repeated or excessive hours (TX. Educ. Code Ann. Sec. 54.014)	199,344	92,974	92,974	92,974	92,974
Less: Tuition Waived for Students 55 Years or Older	0	0	0	0	0
Less: Tuition Waived for Texas Grant Recipients	0	0	0	0	0
Total, Other Educational and General Income Reported on Summary of Request	11,350,647	10,603,087	11,784,908	12,404,678	13,553,924

# Schedule 2: Selected Educational, General and Other Funds

88th Regular Session, Agency Submission, Version 1 Automated Budget and Evaluation System of Texas (ABEST)

# 750 The University of Texas at Tyler

	Act 2021	Act 2022	Bud 2023	Est 2024	Est 2025
General Revenue Transfers					
Transfer from Coordinating Board for Texas College Work Study Program (2021, 2022, 2023)	41,603	42,673	44,676	0	0
Transfer from Coordinating Board for Professional Nursing Shortage Reduction Program	1,050,380	0	0	0	0
Transfer of GR Group Insurance Premium from Comptroller (UT and TAMU Components only)	3,985,667	3,255,654	3,255,653	0	0
Less: Transfer to Other Institutions	0	0	0	0	0
Less: Transfer to Department of Health, Disproportionate Share - State-Owned Hospitals (2021, 2022, 2023)	0	0	0	0	0
Other (Itemize)					
Other: Fifth Year Accounting Scholarship	5,060	12,024	12,024	0	0
Texas Grants	3,664,440	4,060,750	4,060,750	0	0
B-on-Time Program	0	0	0	0	0
Texas Research Incentive Program	0	0	0	0	0
Less: Transfer to System Administration	0	0	0	0	0
GME Expansion	0	0	0	0	0
Subtotal, General Revenue Transfers	8,747,150	7,371,101	7,373,103	0	0
General Revenue HEF	0	0	0	0	0
Transfer from Available University Funds (UT, A&M and Prairie View A&M Only)	0	0	0	0	0
Other Additions (Itemize)					
Increase Capital Projects - Educational and General Funds	0	0	0	0	0
Transfer from Department of Health, Disproportionate Share - State-owned Hospitals (2021, 2022, 2023)	0	0	0	0	0
Transfers from Other Funds, e.g., Designated funds transferred for educational and general activities (Itemize)	0	0	0	0	0
Other (Itemize)					
Gross Designated Tuition (Sec. 54.0513)	50,671,736	50,481,157	51,901,516	58,040,908	66,795,885
Indirect Cost Recovery (Sec. 145.001(d))	10,713	67,936	67,936	67,936	69,736
Correctional Managed Care Contracts	0	0	0	0	0

71 Page 1 of 1

# Schedule 3B: Staff Group Insurance Data Elements (UT/A&M)

88th Regular Session, Agency Submission, Version 1 Automated Budget and Evaluation System of Texas (ABEST)

		E&G Enrollment	GR Enrollment	GR-D/OEGI Enrollment	T-4-1 F 0 C (Ch1-)	Local Non-E&G
		E&G Enrollment	GR Enrollment	Enronment	Total E&G (Check)	Local Non-E&G
GR & GR-D Percentages						
GR %	79.34%					
GR-D/Other %	20.66%					
<b>Total Percentage</b>	100.00%					
FULL TIME ACTIVES						
1a Employee Only		245	194	51	245	263
2a Employee and Children		73	58	15	73	72
3a Employee and Spouse		64	51	13	64	57
4a Employee and Family		114	90	24	114	94
5a Eligible, Opt Out		2	2	0	2	4
6a Eligible, Not Enrolled		3	2	1	3	6
<b>Total for This Section</b>		501	397	104	501	496
PART TIME ACTIVES						
1b Employee Only		0	0	0	0	3
2b Employee and Children		0	0	0	0	0
3b Employee and Spouse		0	0	0	0	3
4b Employee and Family		1	1	0	1	2
5b Eligble, Opt Out		1	1	0	1	1
6b Eligible, Not Enrolled		2	2	0	2	19
<b>Total for This Section</b>		4	4	0	4	28
<b>Total Active Enrollment</b>		505	401	104	505	524

# Schedule 3B: Staff Group Insurance Data Elements (UT/A&M)

88th Regular Session, Agency Submission, Version 1 Automated Budget and Evaluation System of Texas (ABEST)

			GR-D/OEGI		
	E&G Enrollment	GR Enrollment	Enrollment	Total E&G (Check)	Local Non-E&G
FULL TIME RETIREES by ERS					
1c Employee Only	77	61	16	77	112
2c Employee and Children	1	1	0	1	1
3c Employee and Spouse	36	29	7	36	53
4c Employee and Family	2	2	0	2	3
5c Eligble, Opt Out	3	2	1	3	5
6c Eligible, Not Enrolled	0	0	0	0	0
<b>Total for This Section</b>	119	95	24	119	174
PART TIME RETIREES by ERS					
1d Employee Only	0	0	0	0	0
2d Employee and Children	0	0	0	0	0
3d Employee and Spouse	0	0	0	0	0
4d Employee and Family	0	0	0	0	0
5d Eligble, Opt Out	0	0	0	0	0
6d Eligible, Not Enrolled	0	0	0	0	0
<b>Total for This Section</b>	0	0	0	0	0
<b>Total Retirees Enrollment</b>	119	95	24	119	174
TOTAL FULL TIME ENROLLMENT					
1e Employee Only	322	255	67	322	375
2e Employee and Children	74	59	15	74	73
3e Employee and Spouse	100	80	20	100	110
4e Employee and Family	116	92	24	116	97
5e Eligble, Opt Out	5	4	1	5	9
6e Eligible, Not Enrolled	3	2	1	3	6
<b>Total for This Section</b>	620	492	128	620	670

# Schedule 3B: Staff Group Insurance Data Elements (UT/A&M)

88th Regular Session, Agency Submission, Version 1 Automated Budget and Evaluation System of Texas (ABEST)

			GR-D/OEGI						
	E&G Enrollment	GR Enrollment	Enrollment	Total E&G (Check)	Local Non-E&G				
TOTAL ENROLLMENT									
1f Employee Only	322	255	67	322	378				
2f Employee and Children	74	59	15	74	73				
3f Employee and Spouse	100	80	20	100	113				
4f Employee and Family	117	93	24	117	99				
5f Eligble, Opt Out	6	5	1	6	10				
6f Eligible, Not Enrolled	5	4	1	5	25				
<b>Total for This Section</b>	624	496	128	624	698				

# **Schedule 4: Computation of OASI**

88th Regular Session, Agency Submission, Version 1 Automated Budget and Evaluation System of Texas (ABEST)

# Agency 750 The University of Texas at Tyler

	203	21	20	22	20	23	20	24	20	25
Proportionality Percentage Based on Comptroller Accounting Policy Statement #011, Exhibit 2	% to Total	Allocation of OASI								
General Revenue (% to Total)	76.2022	\$1,640,887	79.3350	\$1,956,117	76.9540	\$1,921,613	76.9540	\$1,979,261	76.9540	\$2,038,639
Other Educational and General Funds (% to Total)	23.7978	\$512,446	20.6650	\$509,525	23.0460	\$575,480	23.0460	\$592,745	23.0460	\$610,527
Health-Related Institutions Patient Income (% to Total)	0.0000	\$0	0.0000	\$0	0.0000	\$0	0.0000	\$0	0.0000	\$0
Grand Total, OASI (100%)	100.0000	\$2,153,333	100.0000	\$2,465,642	100.0000	\$2,497,093	100.0000	\$2,572,006	100.0000	\$2,649,166

# Schedule 5: Calculation of Retirement Proportionality and ORP Differential

88th Regular Session, Agency Submission, Version 1

Automated Budget and Evaluation System of Texas (ABEST)

Description	Act 2021	Act 2022	Bud 2023	Est 2024	Est 2025
Proportionality Amounts					
Gross Educational and General Payroll - Subject To TRS Retirement	17,085,573	19,885,961	15,834,275	16,309,303	16,798,582
Employer Contribution to TRS Retirement Programs	1,281,418	1,541,162	1,266,742	1,345,518	1,385,883
Gross Educational and General Payroll - Subject To ORP Retirement	12,842,848	15,101,197	13,936,045	14,354,126	14,784,750
Employer Contribution to ORP Retirement Programs	847,628	996,679	919,779	947,372	975,794
Proportionality Percentage					
General Revenue	76.2022 %	79.3350 %	76.9540 %	76.9540 %	76.9540 %
Other Educational and General Income	23.7978 %	20.6650 %	23.0460 %	23.0460 %	23.0460 %
Health-related Institutions Patient Income	0.0000%	0.0000 %	0.0000 %	0.0000 %	0.0000 %
Proportional Contribution					
Other Educational and General Proportional Contribution (Other E&G percentage x Total Employer Contribution to Retirement Programs)	506,666	524,445	503,906	528,419	544,272
HRI Patient Income Proportional Contribution					
(HRI Patient Income percentage x Total Employer Contribution To Retirement Programs)	0	0	0	0	0
Differential					
Differential Percentage	1.9000 %	1.9000 %	1.9000 %	1.9000 %	1.9000 %
Gross Payroll Subject to Differential - Optional Retirement Program	12,842,848	15,101,197	13,936,045	14,354,126	14,784,750
Total Differential	244,014	286,923	264,785	272,728	280,910

# **Schedule 6: Constitutional Capital Funding**

88th Regular Session, Agency Submission, Version 1 Automated Budget and Evalutation System of Texas (ABEST)

	750 The University of Tex	as at Tyler			
Activity	Act 2021	Act 2022	Bud 2023	Est 2024	Est 2025
A. PUF Bond Proceeds Allocation	3,903,282	4,657,638	4,657,638	4,657,638	4,657,638
Project Allocation					
Library Acquisitions	0	0	0	0	0
Construction, Repairs and Renovations	2,788,160	2,911,533	2,911,533	2,911,533	2,911,533
Furnishings & Equipment	892,584	1,631,136	1,631,136	1,631,136	1,631,136
Computer Equipment & Infrastructure	222,538	114,969	114,969	114,969	114,969
Reserve for Future Consideration	0	0	0	0	0
Other (Itemize)					
B. HEF General Revenue Allocation	0	0	0	0	0
Project Allocation					
Library Acquisitions	0	0	0	0	0
Construction, Repairs and Renovations	0	0	0	0	0
Furnishings & Equipment	0	0	0	0	0
Computer Equipment & Infrastructure	0	0	0	0	0
Reserve for Future Consideration	0	0	0	0	0
HEF for Debt Service	0	0	0	0	0
Other (Itemize)					

88th Regular Session, Agency Submission, Version 1 Automated Budget and Evaluation System of Texas (ABEST)

**Schedule 7: Personnel** Date: Time: 2:44:34PM

Agency code: <b>750</b>	Agency name:	The University of	Texas at Tyler						
		Actual 2021	Actual 2022	Budgeted 2023	Estimated 2024	Estimated 2025			
Part A. FTE Postions									
Directly Appropriated Funds (Bill Pattern)									
Educational and General Funds Faculty Employees		204.5	193.5	263.8	263.8	263.8			
Educational and General Funds Non-Faculty Employees		184.7	249.0	248.1	248.1	248.1			
Subtotal, Directly Appropriated Funds		389.2	442.5	511.9	511.9	511.9			
Non Appropriated Funds Employees		724.2	649.9	624.7	624.7	624.7			
Subtotal, Other Funds & Non-Appropriated		724.2	649.9	624.7	624.7	624.7			
GRAND TOTAL		1,113.4	1,092.4	1,136.6	1,136.6	1,136.6			

10/18/2022

# **Schedule 8B: Tuition Revenue Bond Issuance History**

88th Regular Session, Agency Submission, Version 1 Automated Budget and Evaluation System of Texas (ABEST)

Authorization Date	Authorization Amount	Issuance Date	Issuance Amount	Authorized Amount Outstanding as of 08/31/2022	Proposed Issuance Date for Outstanding Authorization	Proposed Issuance Amount for Outstanding Authorization	
1997	\$9,500,000	Sep 16 1998 Aug 26 1999	\$4,200,000 \$5,300,000				
		Subtotal	\$9,500,000	\$0			
2001	\$20,910,000	Aug 13 2003 Nov 4 2004	\$8,300,000 \$12,610,000				
		Subtotal	\$20,910,000	\$0			
2006	\$49,500,000	Jan 14 2008 Aug 15 2008 Jan 6 2009 Aug 17 2009 Feb 18 2010 Mar 25 2010	\$4,637,000 \$588,000 \$17,735,000 \$1,615,000 \$2,126,000 \$22,799,000				
		Subtotal	\$49,500,000	\$0			
2015	\$60,000,000	Jul 1 2016 Aug 22 2016	\$30,000,000 \$30,000,000				
		Subtotal	\$60,000,000	\$0			
2022	\$44,922,833				Sep 1 2022	\$44,922,833	

# Schedule 8C – CCAP Request by Project

88th Regular Session, Agency Submission, Version 1

Agency Code: **750** Agency Name: **The University of Texas at Tyler** 

	Project Name	Authorization Year	Estimated Final Payment Date	Requested Amount 2024	Requested Amount 2025
TYL	Complete/Renovate/Expand Engineering Building	2006	8/15/2024	\$ 2,556,750.00	\$ -
TYL	Expansion of Palestine Campus	2006	8/15/2024	\$ 903,000.00	\$ -
TYL	STEM Building	2015	8/15/2027	\$ 6,405,500.00	\$ 9,808,500.00
TYL	Sciences Building	2022	8/15/2043	\$ 3,916,578.00	\$ 3,916,578.00
			·	\$ 13,781,828.00	\$ 13,725,078.00

Page 1 of 1 80

88th Regular Session, Agency Submission, Version 1 Automated Budget and Evaluation System of Texas (ABEST)

#### 750 The University of Texas at Tyler

## Fisch College of Pharmacy Formula Funding Bridge

(1) Year Non-Formula Support Item First Funded: 2024

Year Non-Formula Support Item Established: 2024

Original Appropriation: \$3,200,000

## (2) Mission:

The UT Tyler Fisch College of Pharmacy (FCOP) was established in 2015 under the premise that it would operate on a private model, without the use of state funding. UT Tyler intends to seek a change in statute allowing the college to receive formula funding in future biennia and is requesting an exceptional item in an equivalent amount to the amount of formula funding that would have been received in FY 2024-25 had the college been eligible. Receipt of formula funding for the PharmD program will allow the FCOP to charge an in-state tuition of about \$18,000 per year (similar to UTEP), thereby increasing competitiveness among public institutions in Texas, and enabling the school to recruit top-caliber students. UT Tyler requests \$3.2 million to fund its successful Fisch College of Pharmacy program as bridge funding, pending a requested change in statute seeking State funding through the General Academic Institutions formula funding model in future biennia.

#### (3) (a) Major Accomplishments to Date:

One of the great successes of the FCOP program has been its partnership with community clinics, hospitals, and pharmacies throughout East Texas for clinical training of FCOP students, many of whom decide to stay in the region after they graduate. However, high cost of tuition has proved to be a limiting factor for otherwise highly qualified students in the region who wish to enroll in the program. First time program pass rates for the North American Pharmacist Licensure Examination (NAPLEX) are approaching the national averages and first-time pass rates for the Multistate Pharmacy Jurisprudence Examination (MPJE) have been at or above national levels for the last three years. In terms of new research production, FCOP faculty have been very active in obtaining external funding for research. Currently, seven faculty have approximately \$2.4 million of total active grant research funding.

## (3) (b) Major Accomplishments Expected During the Next 2 Years:

Currently, FCOP is the only pharmacy program at a Texas public institution that does not receive state funding. At \$35,000, the tuition for the FCOP PharmD program is the second highest in Texas, just behind Incarnate World (\$40,000). Tuition for other pharmacy programs in the state vary between \$16,293 and \$25,834 with an average tuition at public institutions of \$21,942. Last year, in recognition of the 4-year decline in applications to pharmacy programs nationally, UT Tyler reduced its tuition to approximately \$25,000 through the infusion of time-limited philanthropic funds. Yet, the reduced tuition remains high among all Texas public schools. As a result, FCOP continues to see a decline in applications and enrolled students. The most commonly stated reason applicants cite for not attending our FCOP is the cost of tuition. The requested bridge funding will allow UT Tyler to charge program tuition and fees at much more competitive rates, hopefully increasing enrollment, while maintaining quality standards to ensure student success.

## (4) Funding Source Prior to Receiving Non-Formula Support Funding:

N/A

#### (5) Formula Funding:

This non-formula funding item supports enhancing educational delivery and continuous program innovation. The generation of new formula funding, while possible, is not the intended purpose.

88th Regular Session, Agency Submission, Version 1 Automated Budget and Evaluation System of Texas (ABEST)

#### 750 The University of Texas at Tyler

## (6) Category:

Instructional Support

# (7) Transitional Funding:

Υ

## (8) Non-General Revenue Sources of Funding:

Local funds, primarily in the form of designated tuition.

#### (9) Impact of Not Funding:

A significant reduction in student scholarships, academic programs, operations support, and classroom technology enhancement would adversely affect student access and success at UT Tyler. Lack of funding will hinder UT Tyler's goal of providing a high quality education as a premier university and result in a great detriment to the entire East Texas region. Reduced funding would also impede our progress toward increasing enrollment and retention rates and slow student progress toward degree.

#### (10) Non-Formula Support Needed on Permanent Basis/Discontinu

Non-formula support will be needed until the program is eligible to receive sufficient formula funding to sustain program operations and allow the program to reduce its tuition to a more competitive rate.

## (11) Non-Formula Support Associated with Time Frame:

Non-formula support will be needed until the program is fully operational and the formula is fully funded.

#### (12) Benchmarks:

N/A

## (13) Performance Reviews:

The Office of the Provost through the Associate Provost for Assessment and Institutional Effectiveness leads and oversees performance reviews to assess academic, student support services, and administrative support programs. Information is collected annually and documented using established program reviews as well as UT Tyler's internal system of institutional effectiveness, which requires units to identify goals, strategies to achieve the goals, and performance indicators used to assess achievement of the goals annually. These reviews are part of the normal annual assessment process at UT Tyler and are required to maintain professional accreditations as well as regional accreditation by the Southern Association of Colleges and Schools. Additional assessment resources have been implemented to monitor and report on progress on the initiatives included within the University's new strategic plan. Many of these initiatives are centered on improving student success, the central purpose of this non-formula-funded program.

88th Regular Session, Agency Submission, Version 1 Automated Budget and Evaluation System of Texas (ABEST)

#### 750 The University of Texas at Tyler

## **Institutional Enhancement (Academic and Student Support)**

(1) Year Non-Formula Support Item First Funded: 1999

Year Non-Formula Support Item Established: 2000

Original Appropriation: \$4,749,837

## (2) Mission:

The regular session of the 76th Legislature (1999) merged numerous special items for certain institutions into a new appropriation, Institutional Enhancement. This funding supplements an institution's base funding for core academic operations.

#### (3) (a) Major Accomplishments to Date:

While maintaining high standards, UT Tyler's rate of growth in FTE students is among the highest in the State, with FTE student enrollment and retention increasing annually. The appropriation of these special item funds has supported scholarships, program enhancements, increased technology, student advising services, and library support. The growth and success of UT Tyler has greatly benefitted the East Texas region. A recent report found UT Tyler adds \$327.4 million per year to the region's economy, which is equivalent to creating 6,035 new jobs. Additionally, UT Tyler is growing in national stature, earning several national recognitions including having the 7th best online graduate nursing program in the United States.

#### (3) (b) Major Accomplishments Expected During the Next 2 Years:

UT Tyler seeks to respond to ever-changing student and regional needs by providing high-need academic programs through innovative delivery methods. The University plans to continue to expand flexible instructional methods and innovative pedagogies, such as hybrid programs, so our students can take advantage of the most up-to-date technologies in a state-of-the-art environment, helping our graduates acquire the skills employers desire. Further, UT Tyler is responding quickly to regional and workforce needs with new programs in Education Administration (EdD), Clinical Psychology (PhD), and Social Work (BSW) recently established, in response to a growing demand for leaders in K-12 education, as well as mental healthcare and social services professionals in the East Texas region.

## (4) Funding Source Prior to Receiving Non-Formula Support Funding:

N/A

#### (5) Formula Funding:

This non-formula funding item supports enhancing educational delivery and continuous program innovation. The generation of new formula funding, while possible, is not the intended purpose.

## (6) Category:

Institutional Enhancement

#### (7) Transitional Funding:

Ν

88th Regular Session, Agency Submission, Version 1 Automated Budget and Evaluation System of Texas (ABEST)

# 750 The University of Texas at Tyler

## (8) Non-General Revenue Sources of Funding:

Local funds, primarily in the form of designated tuition.

#### (9) Impact of Not Funding:

A significant reduction in student scholarships, academic programs, operations support, and classroom technology enhancement would adversely affect student access and success at UT Tyler. Lack of funding will hinder UT Tyler's goal of providing a high quality education as a premier university and result in a great detriment to the entire East Texas region. Reduced funding would also impede our progress toward increasing enrollment and retention rates and slow student progress toward degree.

## (10) Non-Formula Support Needed on Permanent Basis/Discontinu

It is anticipated that the need for assistance in supporting enhancement and innovation in educational program delivery will continue indefinitely.

## (11) Non-Formula Support Associated with Time Frame:

N/A

#### (12) Benchmarks:

N/A

## (13) Performance Reviews:

The Office of the Provost through the Associate Provost for Assessment and Institutional Effectiveness leads and oversees performance reviews to assess academic, student support services, and administrative support programs. Information is collected annually and documented using established program reviews as well as UT Tyler's internal system of institutional effectiveness, which requires units to identify goals, strategies to achieve the goals, and performance indicators used to assess achievement of the goals annually. These reviews are part of the normal annual assessment process at UT Tyler and are required to maintain professional accreditations as well as regional accreditation by the Southern Association of Colleges and Schools. Additional assessment resources have been implemented to monitor and report on progress on the initiatives included within the University's new strategic plan. Many of these initiatives are centered on improving student success, the central purpose of this non-formula-funded program.

88th Regular Session, Agency Submission, Version 1 Automated Budget and Evaluation System of Texas (ABEST)

#### 750 The University of Texas at Tyler

## **Longview Campus**

(1) Year Non-Formula Support Item First Funded: 1999

Year Non-Formula Support Item Established: 2000

Original Appropriation: \$2,755,250

## (2) Mission:

The Longview University Center (LUC) serves a population of students in East Texas that do not have access to the Tyler campus because of family responsibilities, distance, and/or jobs. The campus has become an integral part of the economic development of the region. Leaders of the LUC work closely with business and industry in the Longview area to provide the educational opportunities their employees need.

#### (3) (a) Major Accomplishments to Date:

Over the last biennium, enrollment at the LUC has grown by 16%, noting the growing demand for baccalaureate-level education in the Longview area. As an upper-level only institution, the LUC works closely with area community colleges to provide students with a seamless transition from attaining an associate's degree to pursuing a baccalaureate degree. As the LUC grows, it seeks to do so by focusing on the needs of employers in the region. For example, the LUC recently launched an agreement with Kilgore College to provide the greater Longview community with a public four-year university experience for its students through a unique partnership and seamless pathways to include dual credit and associate degree programs offered by Kilgore College to baccalaureate (and post-baccalaureate) degree programs offered by UT Tyler, with students having access to services from both educational institutions through a special dual admission. LUC leaders continue to work with leaders at other institutions and the Longview community to develop seamless 2+2 programs to ensure students can efficiently pursue their studies and enter the workforce in needed positions as quickly as possible.

#### (3) (b) Major Accomplishments Expected During the Next 2 Years:

The Longview Campus will continue to work closely with area community colleges and local business leaders to expand degree offerings in the Gregg County region. Additionally, the LUC continues to focus on philanthropic efforts to raise funds for needed lab equipment and infrastructure improvements that will greatly benefit students. The LUC will also partner with the Longview University Academy, UT Tyler's Charter School, to create mutually beneficial opportunities for UT Tyler students and University Academy students. Finally, additional opportunities exist to collaborate with the UT Tyler Health Science Center in developing program partnerships.

#### (4) Funding Source Prior to Receiving Non-Formula Support Funding:

N/A

#### (5) Formula Funding:

The students in the programs offered at the Longview location generate the usual undergraduate formula funding which totals approximately \$496,000 annually, based on the 2022-2023 formula base rate and program weights.

#### (6) Category:

Start-Up

88th Regular Session, Agency Submission, Version 1 Automated Budget and Evaluation System of Texas (ABEST)

#### 750 The University of Texas at Tyler

## (7) Transitional Funding:

Ν

#### (8) Non-General Revenue Sources of Funding:

Local funds and some philanthropic support

#### (9) Impact of Not Funding:

If this item were not funded, opportunities to accomplish the goals included in 60X30TX would be greatly inhibited. The educationally underserved Upper East Texas region, where UT Tyler and the LUC are located, has the third-lowest percentage of residents with a Bachelor's degree or higher in the state, at just 17.1%. UT Tyler seeks to address this challenge by offering high-demand programs convenient to students throughout this region, which will be threatened without this funding.

#### (10) Non-Formula Support Needed on Permanent Basis/Discontinu

Non-formula support will be needed until the program enrollment generates sufficient formula funding as well as tuition and fees to sustain program operations. We anticipate non-formula funding needs to continue through the 2024-2025 biennium. Non-formula funding needs will be reassessed each biennium and funding requests adjusted accordingly as formula funding and tuition and fees begin contributing to a larger share of the program's operations.

# (11) Non-Formula Support Associated with Time Frame:

N/A

#### (12) Benchmarks:

Formula Funding per semester credit hour (SCH) equals program operating expense per SCH.

#### (13) Performance Reviews:

The Office of the Provost through the Associate Provost for Assessment and Institutional Effectiveness leads and oversees performance reviews to assess academic, student support services, and administrative support programs. Information is collected annually and documented using established program reviews as well as UT Tyler's internal system of institutional effectiveness, which requires units to identify goals, strategies to achieve the goals, and performance indicators used to assess achievement of the goals annually. These reviews are part of the normal annual assessment process at UT Tyler and are required to maintain professional accreditations as well as regional accreditation by the Southern Association of Colleges and Schools. Additional assessment resources have been implemented to monitor and report on progress on the initiatives included within the University's new strategic plan. Many of these initiatives are centered on improving student success, the central purpose of this non-formula-funded program.

88th Regular Session, Agency Submission, Version 1 Automated Budget and Evaluation System of Texas (ABEST)

#### 750 The University of Texas at Tyler

## **Palestine Campus**

(1) Year Non-Formula Support Item First Funded: 1999

Year Non-Formula Support Item Established: 2000

Original Appropriation: \$1,155,000

## (2) Mission:

The Palestine Campus special item supports faculty, operating costs, student services, and staff to provide baccalaureate degree programs in an educationally underserved area. The funding provides the resources necessary to operate a distant site campus.

#### (3) (a) Major Accomplishments to Date:

The Palestine Campus currently has a nursing program that continues to grow (16% enrollment increase over the past biennium), helping to fill a critical statewide and regional workforce need. The growing program maintains a high quality, with UT Tyler's historic average NCLEX scores approaching the average state and national scores. In order to continue to invest in the strength of this program, UT Tyler continues to invest institutional resources to upgrade and maintain the Nursing Simulation Lab and classroom facilities on the Palestine Campus. Greater program enrollment expansion opportunities exist, subsequent to the expansion of suitable off-campus student housing in the Palestine area.

#### (3) (b) Major Accomplishments Expected During the Next 2 Years:

The plans over the next two years include expanding the offerings at the Palestine Campus. Palestine Campus leaders will continue to work closely with local businesses and industries to gain insight on additional services and educational opportunities UT Tyler at Palestine can provide that would add value to the community. The Campus partners with the Palestine University Academy, UT Tyler's Charter School, to create mutually beneficial opportunities for UT Tyler students and University Academy students.

## (4) Funding Source Prior to Receiving Non-Formula Support Funding:

N/A

#### (5) Formula Funding:

The students in the nursing program offered at the Palestine location generate the usual undergraduate formula funding which totals approximately \$290,000 annually, based on the 2022-2023 formula base rate and program weights.

## (6) Category:

Start-Up

## (7) Transitional Funding:

N

88th Regular Session, Agency Submission, Version 1 Automated Budget and Evaluation System of Texas (ABEST)

# 750 The University of Texas at Tyler

## (8) Non-General Revenue Sources of Funding:

Local funds and some philanthropic support

#### (9) Impact of Not Funding:

If this item were not funded, opportunities to accomplish the goals included in 60X30TX would be greatly inhibited. The educationally underserved Upper East Texas region, where UT Tyler and the UT Tyler Palestine Campus are located, has the third-lowest percentage of residents with a Bachelor's degree or higher, at just 17.1%. Further, the Southeast Texas region, which borders Anderson County where the Palestine Campus exists, has the lowest percentage of residents with either a Bachelor's degree or higher, at 15.5%. UT Tyler seeks to address this challenge by offering high-demand programs convenient to students in these regions, which will be threatened without this funding.

#### (10) Non-Formula Support Needed on Permanent Basis/Discontinu

Non-formula support will be needed until the program enrollment generates sufficient formula funding as well as tuition and fees to sustain program operations. We anticipate non-formula funding needs to continue through the 2024-2025 biennium. Non-formula funding needs will be reassessed each biennium and funding requests adjusted accordingly as formula funding and tuition and fees begin contributing to a larger share of the program's operations.

# (11) Non-Formula Support Associated with Time Frame:

N/A

#### (12) Benchmarks:

Formula Funding per semester credit hour (SCH) equals program operating expense per SCH.

#### (13) Performance Reviews:

The Office of the Provost through the Associate Provost for Assessment and Institutional Effectiveness leads and oversees performance reviews to assess academic, student support services, and administrative support programs. Information is collected annually and documented using established program reviews as well as UT Tyler's internal system of institutional effectiveness, which requires units to identify goals, strategies to achieve the goals, and performance indicators used to assess achievement of the goals annually. These reviews are part of the normal annual assessment process at UT Tyler and are required to maintain professional accreditations as well as regional accreditation by the Southern Association of Colleges and Schools. Additional assessment resources have been implemented to monitor and report on progress on the initiatives included within the University's new strategic plan. Many of these initiatives are centered on improving student success, the central purpose of this non-formula-funded program.

88th Regular Session, Agency Submission, Version 1 Automated Budget and Evaluation System of Texas (ABEST)

# 750 The University of Texas at Tyler

#### School of Nursing Critical Care Nurse Training Pathway

(1) Year Non-Formula Support Item First Funded: 2024

Year Non-Formula Support Item Established: 2024

Original Appropriation: \$7,500,000

#### (2) Mission:

The University of Texas at Tyler requests a non-formula support item in the amount of \$7,500,000 to develop new critical care nursing workforce training programs to meet regional and statewide needs. The non-formula support item would specifically fund the development of three new programs: an adult gerontology acute care nurse practitioner (ACNP) program, a certified registered nurse anesthetist program (CRNA), and a critical care training track for nurses at both the BSN and MSN levels.

## (3) (a) Major Accomplishments to Date:

N/A

# (3) (b) Major Accomplishments Expected During the Next 2 Years:

UT Tyler seeks to alleviate the statewide shortage of nurses and respond to ever-changing student and regional needs by providing these high-need nursing programs. The ACNP program addresses the health professional shortage experienced in all East Texas counties by producing high-quality graduates ready for practice in intensive care units, emergency departments, and inpatient hospitals. A UT Tyler CRNA program will help to alleviate the nearly 700 CRNA deficit statewide by 2030, as projected by DSHS. As only the fifth CRNA program in the State of Texas, a program in rural East Texas allows UT Tyler to "grow our own" and provide workforce development for an underserved region.

# (4) Funding Source Prior to Receiving Non-Formula Support Funding:

N/A

## (5) Formula Funding:

This item will support the development and implementation of educational programs within the UT Tyler School of Nursing which will eventually yield formula funding.

## (6) Category:

Instructional Support

#### (7) Transitional Funding:

Y

#### (8) Non-General Revenue Sources of Funding:

Local funds such as designated tuition and philanthropy.

88th Regular Session, Agency Submission, Version 1 Automated Budget and Evaluation System of Texas (ABEST)

#### 750 The University of Texas at Tyler

# (9) Impact of Not Funding:

If this item were not funded, the regional and statewide shortage of critcal care nurses, Acute Care Nurse Practitioners, and CRNAs would continue and likely worsen.

## (10) Non-Formula Support Needed on Permanent Basis/Discontinu

It is anticipated that the need for assistance in supporting enhancement and innovation in educational program delivery will continue.

# (11) Non-Formula Support Associated with Time Frame:

N/A

#### (12) Benchmarks:

N/A

#### (13) Performance Reviews:

The Office of the Provost through the Associate Provost for Assessment and Institutional Effectiveness leads and oversees performance reviews to assess academic, student support services, and administrative support programs. Information is collected annually and documented using established program reviews as well as UT Tyler's internal system of institutional effectiveness, which requires units to identify goals, strategies to achieve the goals, and performance indicators used to assess achievement of the goals annually. These reviews are part of the normal annual assessment process at UT Tyler and are required to maintain professional accreditations as well as regional accreditation by the Southern Association of Colleges and Schools Commission on Colleges. Additional assessment resources have been implemented to monitor and report on progress on the initiatives included within the University's new strategic plan. Many of these initiatives are centered on improving student success, the central purpose of this non-formula-funded program.